Tillamook County Collaborative Community Health Needs Assessment

# 2019

## 2019 Community Health Needs Assessment

Adventist Health Tillamock

With technical assistance from:

Laura Acosta, MPH HC2 Strategies, Inc.

James Martinez, Ed.D., MPH Leslie Ortega, MPH











Version 1, October 2019

## Table of Contents

Executive Summary	04
Acknowledgments	07
Introduction	08
Identifying Information	09
CHNA Overview	17
Social & Economic Factors	19
Health System	26
Public Health and Prevention	33
Physical Environment	37
Voices from the Community	39
Prioritization of Health Needs	45
Addressing Identified Needs	49
2016 Evaluation	50
Approval	55
Appendices	
A: Qualifications of Consultants	56
B: Glossary of Terms	57
C: Data Sources	63
D: Description of Key Informants and Focus Groups	64
E: Survey Results	69
F: Asset Inventory & Community Resources	77

## Executive Summary

Adventist Health Tillamook would like to thank you for the opportunity to work with our communities to conduct a Regional Community Health Needs Assessment to learn about pressing health needs, identify community assets, and hear from all members of the community. The 2019 CHNA report represents the first time these organizations have partnered together for a regional health needs assessment and will help us develop strategies to address the priority needs of the communities we serve. The goals of this assessment are to:

- Engage public health and community stakeholders, including low-income, minority and other under served populations.
- Assess and understand the community's health issues and needs.
- Understand the health behaviors, risk factors and social determinants that impact health.
- Identify community resources and collaborate with community partners to develop collective strategies.
- Use findings to develop and implement a Community Health Plan (implementation strategy) based on the prioritized issue.

#### Partnering with our Communities for Better Health

While conducting the CHNA we solicited feedback and input from a broad range of stakeholders. Participating organizations in the 2019 Tillamook Regional Community Health Needs Assessment include:

- Adventist Health Tillamook
   Tillamook County Community Health Centers
  - Rinehart Clinic & Pharmacy

• Tillamook Family Counseling Center

#### **Data Sources**

Primary and secondary data sources are included in this report. Secondary sources include publicly available state and nationally recognized data sources available at the county and state level. Health indicators for social and economic factors, health system, public health and prevention, and physical environment are incorporated. The top leading causes of death as well as conditions of morbidity that illustrate the communicable and chronic disease burden across Tillamook County are included. A significant portion of the data for this assessment was collected through reports generated through CARES Engagement Network CHNA (https://engagementnetwork. org/assessment/). Other sources include County Health Rankings & Roadmaps, and the Regional Health Assessment & Regional Health Improvement Plan 2019. When feasible, health metrics have been further compared to estimates for the state or national benchmarks, such as the Healthy People 2020 objectives.

The Tillamook CHNA Workgroup worked to identify relevant key informants and topical focus groups to gather more insightful data and aid in describing the community. Key informants and focus groups were purposefully chosen to represent medically under-served, low-income, or minority populations in our community, to better direct our investments and form partnerships. Results of the qualitative analysis, as well as a description of participants, can be found in Appendix E.

In addition, an online survey in English and Spanish was created and distributed for greater community input. It should be noted that the survey results are not based on a stratified random sample of residents throughout the hospital's service area. The perspectives captured in this data simply represent the community members who agreed to participate. In addition, this assessment relies on several national and state entities with publicly available data. All limitations inherent in these sources remain present for this assessment.

#### Top Priorities Identified in Partnership with our Communities

On September 30, 2019, HC2 Strategies, Inc. facilitated a strategy meeting with the Tillamook CHNA Workgroup to review the results of the CHNA and determine the top priority needs that the hospital will address over the next three years. To aid in determining the priority health needs, the Tillamook CHNA Workgroup agreed on the criteria below to consider when making a decision. The criteria listed recognize the need for a combination of information types (e.g., health indicators and primary data) as well as consideration of issues such as practicality, feasibility, and mission alignment.

- Addresses disparities of subgroups
- Availability of evidence or practice-based approaches
- Community assets and internal resources or addressing needs
- Existing resources and programs to address problems
- Feasibility of intervention

- Identified community need
- Importance to community
- Magnitude
- Mission alignment and resources of hospitals
- Opportunity to intervene at population level
- Severity
- Solution could impact multiple problems

#### Top Health Needs Identified for 2019-2022:

#### **Housing and Homelessness**

(including poverty)

#### **Mental Health**

- Access to providers and rehab facilities
- Treatment
- Trauma informed care

#### Access to Health Care

- Dental health
- Vision health
- Transportation
- Affordable insurance
- Preventative care

#### **Prevention and Management of Chronic Diseases**

- Diabetes
- Obesity
- Cancer
- Physical activity
- Nutrition

#### **Physical Environment**

- Safety
- Access to parks/recreational facilities

## **Acknowledgments**

This report was made possible through the leadership of Adventist Health Tillamook located in Tillamook, Oregon as part of Adventist Health and the support of the Rinehart Clinic & Pharmacy, Tillamook County Community Health Centers/Health Department and Tillamook Family Counseling Center. Under the leadership of Mr. Eric Swanson, the group collaborated with Ms. Laura Acosta of HC2 Strategies, Inc. to conduct key informant interviews, focus groups, and surveys to establish priority health needs for the 2019-2022 community health needs cycle.

The analysis method and rankings were invaluable in providing 'at a glance' information for informed decision making. Many of the key health indicators presented in this report were collected from CARES Engagement Network CHNA report. The data gathered ensured an efficient and accurate method to gathering data from numerous sources.

Finally, we would like to thank our community members and organizations and all those who gave input for this report through key informant interviews and focus groups. Their perspectives ensure that we are taking into consideration the most vulnerable in our communities to better create initiatives, more meaningful partnerships, and strategic investments into our communities.

#### Members of the Tillamook CHNA Workgroup

Listed in Alphabetical Order by Organization

- Eric Swanson, Adventist Health Tillamook
- Gail Nelson, Rinehart Clinic & Pharmacy
- Marlene Putman, Tillamook County Community Health Centers
- Frank Hanna-Williams, Tillamook Family Counseling Center

## Introduction

The Community Health Needs Assessment (CHNA) represents our commitment to improving health outcomes in our community through rigorous assessment of health status in our region, incorporation of stakeholder's perspectives, and adoption of related implementation strategies to address priority health needs. The CHNA is conducted not only to partner for improved health outcomes but also to satisfy our annual community benefit obligations by meeting requirements that are outlined in section 501(r)(3) of the Federal IRS Code, as well as, under the Affordable Care Act of 2010. The goals of this assessment are to:

- Engage public health and community stakeholders including low-income, minority and other underserved populations
- Assess and understand the community's health issues and needs
- Understand the health behaviors, risk factors and social determinants that impact health
- Identify community resources and collaborate with community partners
- Use Assessment findings to develop and implement a Community Health Plan (implementation strategy) based on the Hospital's prioritized issues.

#### **Organizations Service Area**

#### Adventist Health Tillamook

Adventist Health Tillamook is an is an affiliate of Adventist Health, a faith-based, nonprofit integrated health system serving more than 80 communities on the West Coast and Hawaii. Community has always been at the center of Adventist Health's mission — to share God's love by providing physical, mental and spiritual healing. Founded on Seventh-day Adventist heritage and values, Adventist Health provides compassionate community care. Adventist Health entities include:

- 20 hospitals with more than 3,200 beds
- More than 280 clinics (hospital-based, rural health and physician clinics)
- 13 home care agencies and seven hospice agencies
- Four joint-venture retirement centers
- Compassionate and talented team of 35,000 associates, medical staff physicians, allied health professionals and volunteers

We owe much of our heritage and organizational success to the Seventh-day Adventist Church, which has long been a promoter of prevention and whole person care. Inspired by our belief in the loving and healing power of Jesus Christ, we aim to bring physical, mental and spiritual health and healing to our neighbors of all faiths. Every individual, regardless of his/her personal beliefs, is welcome in our facilities. We are also eager to collaborate with members of other faiths to enhance the health of the communities we serve.

Our commitment to quality health care stems from our heritage, which dates back to 1866 when the first Seventh-day Adventist health care facility opened in Battle Creek, Michigan. There, dedicated pioneers promoted the "radical" concepts of proper nutrition, exercise and sanitation. Early on, the facility was devoted to prevention as well as healing. They called it a sanitarium, a place where patients—and their families—could learn to be well.

More than a century later, the health care system sponsored by the Seventh-day Adventist Church circles the globe with more than 170 hospitals and more than 500 clinics, nursing homes and dispensaries worldwide. And the same vision to treat the whole person—mind, body and spirit—continues to provide the foundation for our progressive approach to health care.

#### **Organization Identifying Information**

#### Adventist Health Tillamook



Number of Beds: 25-bed Critical Access Hospital

Services: 24-hour ambulance and emergency services, clinical outpatient therapy services, imaging, laboratory, medical and surgical services, intensive care, obstetrics, rehabilitation, home care, hospice, and five rural health clinics

Mailing Address: 1000 Third Street, Tillamook, Oregon 97141

Contact Information: (503) 842-4444

Website: adventisthealth.org

### Service Area

#### Primary

Zip Code	City	County
97107	Bay City	Tillamook
97108	Beaver	Tillamook
97141	Cape Meares	Tillamook
97118	Garibaldi	Tillamook
97141	Lees Camp	Tillamook
97143	Netarts/Netarts Bay	Tillamook
97134	Oceanside	Tillamook
97141	Tillamook	Tillamook

#### Secondary

Zip Code	City	County
97136	Bay City	Tillamook
97112	Beaver	Tillamook
97122	Cape Meares	Tillamook
97136	Garibaldi	Tillamook
97130	Lees Camp	Tillamook
97131	Netarts/Netarts Bay	Tillamook
97131	Oceanside	Tillamook
97131	Tillamook	Tillamook
97149	Neskowin	Tillamook
97135	Pacific City	Tillamook
97136	Rockaway / Rockaway Beach	Tillamook
97136	Twin Rocks	Tillamook
97147	Wheeler	Tillamook

#### **Rinehart Clinic & Pharmacy**



Rinehart Clinic & Pharmacy is a non-profit family health center on the North Oregon Coast that provides comprehensive and personalized healthcare to everyone who comes through our doors. Designated a Tier 4 (out of 5) Primary Care Clinic by the Oregon Health Authority, Rinehart Clinic & Pharmacy is recognized for its commitment to patient-centered care.

The mission of the Rinehart Clinic is to provide accessible, effective, and comprehensive medical care and education, assuring optimal health and well-being for all in our community, regardless of health conditions or financial circumstances.

Mailing Address: 230 Rowe Street, Wheeler, OR 97147 Contact Information: 800-368-5182 Website: https://www.rinehartclinic.org

#### Service Area

#### Primary

Zip Code	City	County
97131	Nehalem	Tillamook
97136	Brighton	Tillamook
97147	Wheeler	Tillamook
97141	Tillamook	Tillamook
97130	Manzanita	Tillamook
97107	Bay City	Tillamook
97118	Garibaldi	Tillamook

#### **Tillamook County Community Health Centers**



Tillamook County Community Health Centers are committed to providing quality service and client understanding of available services without discrimination on the basis of race, color, national origin, religion, gender, disability, political beliefs, age, sexual orientation, or religious creed. No one is refused service due to inability to pay.

The mission of Tillamook County Community Health Centers is "To Promote and Protect the Health of ALL People in Tillamook County".

Tillamook County Community Health Centers, also known as Tillamook County Health Department, operates community health centers through two clinics and a mobile unit all of which offer medical, behavioral, and dental/oral health services. Services are provided in English and Spanish either directly or through on-site certified interpreters with other languages addressed telephonically. Providers are on-call 24/7 to respond to patient concerns. The Health Center is recognized by the Oregon Health Authority for high quality standards by designating the Center as a Patient Centered Primary Care Home (Tier 4 of 5). The Health Center also provides traditional public health services.

Public health focuses on prevention and uses selected interventions to prevent the spread of disease and reduce health risks. Prevention strategies are population based and designed to improve the overall health of communities. The Health Center through its public health programs provides the basic Public Health services as dictated by Oregon Revised Statutes including such things as WIC, family planning, nurse home visiting, prevention and control of communicable disease and emergency preparedness. The Health Center also provide the range of environmental health services

In the planning and delivery of services, the Health Center is committed to providing services to everyone, and especially, the underinsured, uninsured, and needy residents of Tillamook County to assist them to lead healthy and productive lives.

A key part of leading healthy lives is the prevention of chronic disease and a focus on wellness. The Health Center has served at the backbone agency for Tillamook County Wellness (formerly Year of Wellness) since it's inception. The program is coordinated by public health staff and a contracted coordinator who work with over 40 organizations and 65 individuals to improve community and individual wellbeing. Mailing Address: P.O. Box 489, Tillamook, OR 97141 Physical Address: 801 Pacific Avenue, Tillamook, OR 97141 Contact Information: 503-842-3900 or 800-528-2938 Website: https://tillamookchc.org

#### Service Area

#### Primary

Zip Code	City	County
97107	Bay City	Tillamook
97108	Blaine	Tillamook
97136	Brighton	Tillamook
97112	Cloverdale	Tillamook
97112	Garibaldi	Tillamook
97122	Hebo	Tillamook
97130	Manzanita	Tillamook
97131	Nehalem	Tillamook
97143	Netarts	Tillamook
97149	Neskowin	Tillamook
97134	Oceanside	Tillamook
97135	Pacific City	Tillamook
97136	Rockaway Beach	Tillamook
97141	Tillamook	Tillamook
97147	Wheeler	Tillamook

#### Secondary

Zip Code	City	County
97138	Gearhart	Clatsop
97367	Lincoln City	Lincoln

#### **Tillamook Family Counseling Center**



The Tillamook Family Counseling Center is a comprehensive behavioral health services provider serving youth, adults and their families in Tillamook County. The agency was incorporated in 1983 and has been successfully operating in Tillamook County since that time. The agency serves individuals and families at its main office in Tillamook, in South County in Pacific City, and in North Tillamook County in Rockaway Beach.

Mailing Address: 906 Main Avenue, Tillamook, OR 97141 Contact Information: 503-842-8201 Website: https://tfcc.org

#### Community Quick Facts | Tillamook County

#### **Key Facts**





Average Household Size



Median Age



Median Household Income

#### Households by Income

<\$15,000	16.1%
\$15,000 - \$24,999	22.3%
\$25,000 - \$34,999	13.3%
\$35,000 – \$49,999	13.1%
\$50,000 – \$74,999	15.7%
\$75,000 – \$99,999	11.2%
\$100,000 - \$149,999	5.3%
\$150,000 - \$199,999	1.5%
\$200,000+	1.6%

#### Income

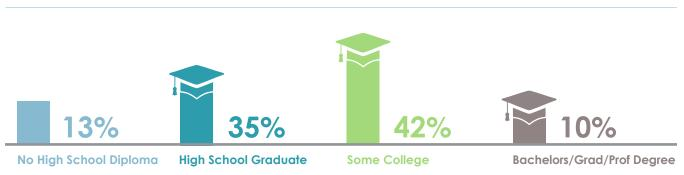




#### Unemployment

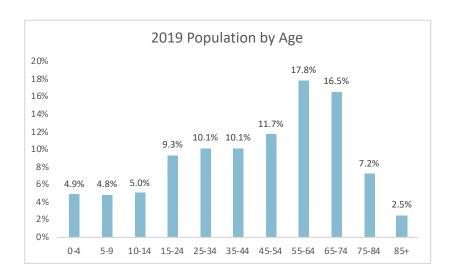


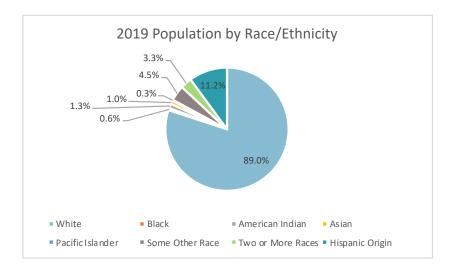
#### Education



Data Source: U.S. Census Bureau, Census 2010 Summary File 1. Esri forecasts for 2019 and 2024 Esri converted Census 2000 data into 2010 geography.

#### Community Quick Facts Tillamook County





## **CHNA Overview**

Developing metrics for population health interventions are imperative for continued success in elevating the health status of our communities. Including metrics from multiple sectors ensures a holistic assessment that views the health of a community through multiple sectors, helping to identify everyone's role in making improvements. The community health needs assessment (CHNA) ensures we can target our community investments into interventions that best address the needs of our community. The domains used in this regional CHNA encompass national and state community health indicators. While we recognize that health status is a product of multiple factors each domain influences the next and through systematic and collective action improved health can be achieved. The domains explored in the CHNA are:

- Social and Economic Factors: Indicators that provide information on social structures and economic systems. Examples include poverty, educational attainment, and workforce development.
- Health Systems: Indicators that provide information on health system structure, function, and access. Examples include health professional shortage areas, health coverage, and vital statistics.
- Public Health and Prevention: Indicators that provide information on health behaviors and outcomes, injury, and chronic disease. Examples include cigarette smoking, diabetes rates, substance abuse, physical activity, and motor vehicle crashes.



• **Physical Environment:** Indicators that provide information on natural resources, climate change, and the built environment.

#### **Secondary Data Sources**

Secondary data sources include publicly available state and nationally recognized data sources. A significant portion of the data for this assessment was collected through reports generated through CARES Engagement Network CHNA (https://engagementnetwork.org/assessment/). Other sources include County Health Rankings & Roadmaps, and the Regional Health Assessment & Regional Health Improvement Plan 2019. When feasible, health metrics have been further compared to estimates for the state or national benchmarks, such as the Healthy People 2020 objectives.

#### **Primary Data Sources**

To validate data and ensure a broad representation of the community, the Tillamook CHNA Workgroup engaged our community partners to conduct a community health survey. Questions from the survey focused on: use of and access to healthcare services, visions of a healthy community, and priority community health needs. In addition, the Tillamook CHNA workgroup conducted key informant interviews and focus groups to gather more rich data and aid in describing the community. Results of the qualitative analysis can be found later in this document.

#### **Data Limitations and Gaps**

It should be noted that the survey results are not based on a stratified random sample of residents throughout Tillamook County. The perspectives captured in this data simply represent the community members who agreed to participate and have an interest. In addition, this assessment relies on several national and state entities with publicly available data. All limitations inherent in these sources remain present for this assessment.

## Social & Economic Factors

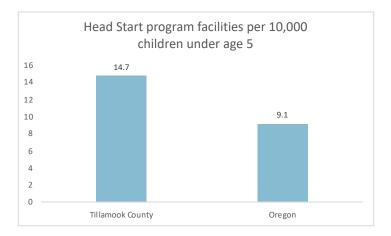
Health starts in our homes, schools, workplaces, neighborhoods, and communities. We know that taking care of ourselves by eating well, staying active, establishing a medical home, living a smoke-free life, getting recommended immunizations and screenings, seeing a medical provider regularly and when sick, all influence health. Our health is also determined in part by access to social and economic opportunities. Positive health outcomes are influenced by the resources and supports available in our homes, neighborhoods and communities as well as the quality of our schooling, safety of our workplaces, cleanliness of our water, environment and our social interactions and relationships. The conditions in which we live explain in part why some Americans are healthier than others and why some are not as healthy as they could be.

Social determinants of health are environmental conditions in which people are born, live, learn, work, play, worship, and age. These determinants affect a wide range of health, functioning, and quality-of-life outcomes and risks. Conditions (e.g., social, economic, and physical) in these various environments and settings (e.g., school, church, workplace, and neighborhood) are referred to as "place." In addition to the more material attributes of "place," the patterns of social engagement and sense of security and well-being are also affected by where people live. Quality of life resources can have a significant influence on population health outcomes. Examples of these resources include safe and affordable housing, access to education, public safety, availability of healthy foods, local emergency/health services, and an environment free of life-threatening toxins. This section details the indicators related to social and economic factors in our community which play a role in maintaining good health .

#### **Education**

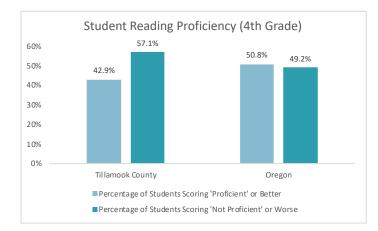
Early education is an important factor in health status. Independent of its relationship to behavior, education influences a person's ability to access and understand health information. Education is also correlated with a host of preventable poor health outcomes including increased rates of childhood illness, respiratory illness, renal and liver disease, and diabetes, to name a few. Higher educational levels are associated with lower morbidity and mortality.

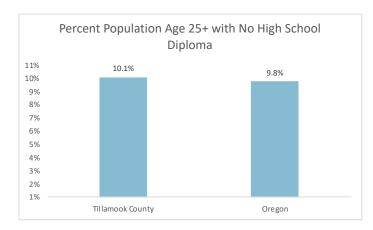
For every 10,000 children, there are 14.7 Head Start Facilities in Tillamook County. This rate is higher than the state estimate of 9.1 per 10,000 children.



Data Source: CARES Engagement Network (2019). US Department of Health & Human Services, Administration for Children and Families. 2018. Retrieved. Retrieved May. Retrieved May 2019 from https:// engagementnetwork.org/assessment/

#### **Student Reading Proficiency**



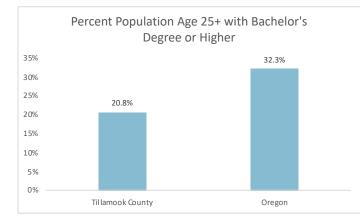


A report published by the Anne E. Casey Foundation found that children who do not read proficiently by the end of third grade are four times more likely to leave school without a diploma than a proficient reader. At the end of the 2015 school year, testing for fourth graders found that far more students scored 'Not proficient' or worse on standardized reading testing, than 'Proficient' or better in Tillamook County (57.1%), than the state average (49.2%).

Data Source: CARES Engagement Network (2019). US Department of Education, EDFacts. Accessed via DATA.GOV. 2014-15. Retrieved July 2019 from https:// engagementnetwork.org/ assessment/

Graduation from high school or a post-secondary education such as receiving a Bachelor's or Associates degree is linked to better health outcomes and increased earning potential. Estimates for those aged 25 and older without a high school diploma in Tillamook County 10.1%, is higher than the state estimate at 9.8%.

Data Source: CARES Engagement Network (2019). US Census Bureau, American Community Survey. 2013-17. Retrieved July 2019 from https:// engagementnetwork.org/assessment/



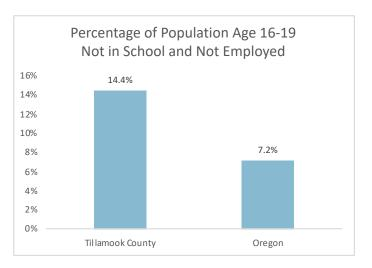
When examining attainment of a Bachelor's Degree or higher, one finds that the proportion in Tillamook County (20.8%) is lower than the state estimate (32.3%) of adults with a college or post graduate degree.

Data Source: CARES Engagement Network (2019). US Census Bureau, American Community Survey. 2013-17. Retrieved July 2019 from https:// engagementnetwork.org/assessment/

#### **Employment**

Addressing unemployment levels is important to community development. Unemployment can lead to financial instability and serve as a barrier to health care access and utilization. Many people secure health insurance through an employer however, even with Medicaid expansion, the lack of gainful employment may prevent some from affording medical office co-pays or medications.

When looking at unemployment figures, Tillamook County's unemployment rate is at 3.4%. This percent is slightly higher than the state rate of 3.3%. Tillamook County (14.4%) has a higher percentage of Young People Not in School and Not Working, youth ages 16-19 years as compared to the state at 7.2%.



Data Source: CARES Engagement Network (2019). US Census Bureau, American Community Survey. 2013-17. Retrieved July 2019 from https:// engagementnetwork.org/assessment/

#### **Measures of Poverty**

Poverty is a particularly strong risk factor for disease and death, especially among children. Children who grow up in poverty are eight times more likely to die from homicide, five times more likely to have a physical or mental health problem, and twice as likely to be killed in an accident. Additionally, family poverty is consistently correlated with high rates of teenage pregnancy, failure to earn a high school diploma, and violent crimes.

Tillamook County has the highest percentage of person's living in poverty (22.9% total population and 15.5% of children) in comparison to the state (19% and 14.9%, respectively).

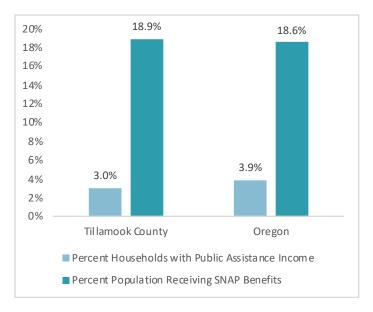


Data Source: CARES Engagement Network (2019). US Census Bureau, American Community Survey. 2013-17. Retrieved July 2019 from https://engagementnetwork.org/assessment/

The chart displays two other measures of poverty; the percentage of population receiving supplemental nutritional assistance program (SNAP) benefits, and percentage of population receiving public assistance income.

Public assistance income includes general assistance and Temporary Assistance to Needy Families (TANF). Separate payments received for hospital or other medical care (vendor payments) are excluded. This does not include Supplemental Security Income (SSI) or non-cash benefits such as Food Stamps.

These indicators are relevant because they assess vulnerable populations which are more likely to have multiple health access, health status, and social support needs. When combined with poverty data, providers can use this measure to identify gaps in eligibility and enrollment.



Data Source: CARES Engagement Network (2019). US Census Bureau, American Community Survey. 2013-17. US Census Bureau, Small Area Income & Poverty Estimates. 2015. Retrieved July 2019 from https:// engagementnetwork.org/assessment/

Tillamook County has a lower percentage of populations receiving Public Assistance Income as compared to the state estimate. However, Tillamook County has a higher percentage of the population receiving SNAP (18.9%) as compared to the state estimate (18.6%).

#### **Housing and Homelessness**

A lack of affordable housing and the limited scale of housing assistance programs have contributed to the current housing crisis and to homelessness. The lack of affordable housing leads to high rent burdens (rents which absorb a high proportion of income), overcrowding, and substandard housing. These phenomena, in turn, have not only forced many people to become homeless; they have put a large and growing number of people at risk of becoming homeless.

#### **Housing Affordability**

Quality of housing has a major impact on overall health. High housing costs may force trade-offs between affordable housing and other needs. According to the National Low Income Housing Coalition, in Oregon the Fair Market Rent (FMR) for a two-bedroom apartment is \$1,194. This means that in order to afford this level of rent and utilities, without paying more than 30% of their income, a household must net \$3,981. In Tillamook County, FMR is \$806 for a two-bedroom apartment.

#### 2019 Fair Market Rent (FMR)

#### **Tillamook County**

2-bedroom rental home	\$806
Hourly wage needed to afford 2-bedroom FMR	\$15.50
Annual Income to afford 2-bedroom FMR	\$32,240

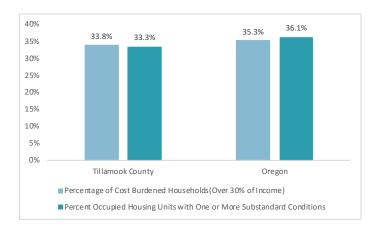
#### Oregon

2-bedroom rental home	\$1,194
Hourly wage needed to afford 2-bedroom FMR	\$22.97
Annual Income to afford 2-bedroom FMR	\$47,768

Data Source: CARES Engagement Network (2019). US Census Bureau, American Community Survey. 2013-17. US Census Bureau, Small Area Income & Poverty Estimates. 2015. Retrieved July 2019 from https:// engagementnetwork.org/assessment/

Recognizing that basic needs consume a higher fraction of income for lower income households, the US Department of Housing and Urban Development uses a definition of affordability that applies specifically to households with incomes at or below 80 percent of the area median family income. It currently calls housing affordable if housing for that income group costs no more than 30 percent of the household's income. Families with cost burden may have difficulty affording necessities such as food, clothing, transportation, and medical care.

Substandard housing conditions include the number and percentage of ownerand renter-occupied housing units having at least one of the following conditions: 1) lacking complete plumbing facilities, 2) lacking complete kitchen facilities, 3) with 1.01 or more occupants per room, 4) selected monthly owner costs as a percentage of household income greater than 30%, and 5) gross rent as a percentage of household income greater than 30%. Selected conditions provide information in assessing the quality of the housing inventory and its occupants. This data is used to easily identify homes where the quality of living and housing can be considered substandard.



In Tillamook County, 33.8% of households exceed 30% of total household income and 33.3% have substandard housing conditions. These figures are better than the state estimate of 35.3% and 36.1%, respectively.

Data Source: CARES Engagement Network (2019). US Census Bureau, American Community Survey. 2013-17. Retrieved July 2019 from https:// engagementnetwork.org/assessment/

#### Homelessness and Health

When looking at the homeless population by various conditions and experiences, one finds that the largest portions suffer from chronic homelessness, mental illness, or substance abuse. A smaller, but still substantial portion have experienced domestic violence/intimate partner violence or have a physical disability. Homelessness results in high levels of stress, which put individuals and families at greater risk of violence and injury, food insecurity, unhealthy food options, infectious disease and frequent moves, which have been linked with negative childhood events such as abuse, neglect, household dysfunction and increased likelihood of smoking and suicide in children.

In 2017, The Oregon Health Authority published county figures for homeless population and homeless K-12 students. Within the homeless population, Tillamook County had higher total homeless population (8.7 per 1,000) and K-12 enrolled students (80.9 per 1,000) as compared to the state (3.4 and 39.0, respectively).

#### 2017 Estimates of the Homeless Population

	Rate per 1,000 Total Population	Homeless Persons
Oregon	3.4	13,593
Tillamook County	8.7	231

#### Homeless K-12 students by county 2016–2017

	Rate per 1,000 Enrolled Students	Homeless Students
Oregon	39.0	22,541
Tillamook County	80.9	271

Data Source: 2017 Oregon State Population Health Indicators - County Tables. Retrieved July 2019 from https://www.oregon.gov/OHA/PH/ABOUT/Documents/indicators/homeless-county.pdf

#### **Violence and Injury Prevention**

According to the Centers for Disease Prevention and Control injury is the leading cause of death for children and adults between the ages of 1 and 45. Injury not only includes violence, but also unintentional injuries, such as harm caused by motor vehicle crashes.

For unintentional injuries, Tillamook County had a higher rate of drug-induced deaths (age-adjusted) per 100,000 at 20.3. Data for motor vehicle crashes (age-adjusted) per 100,000 are unavailable for the state of Oregon, but the County rate was lower than the Healthy People goal of 12.4.

	Tillamook County	Oregon	HP 2020
Drug-Induced Deaths, Age-Adjusted Death Rate per 100,000	20.3	12.13	11.3
Motor Vehicle Traffic Crashes, Age- Adjusted Death Rate per 100,000	*	10.19	12.4

Note: (\*) Data is suppressed. Data Source: U.S. Department of Justice, Federal Bureau of Investigation, 2017. Retrieved July 2019.

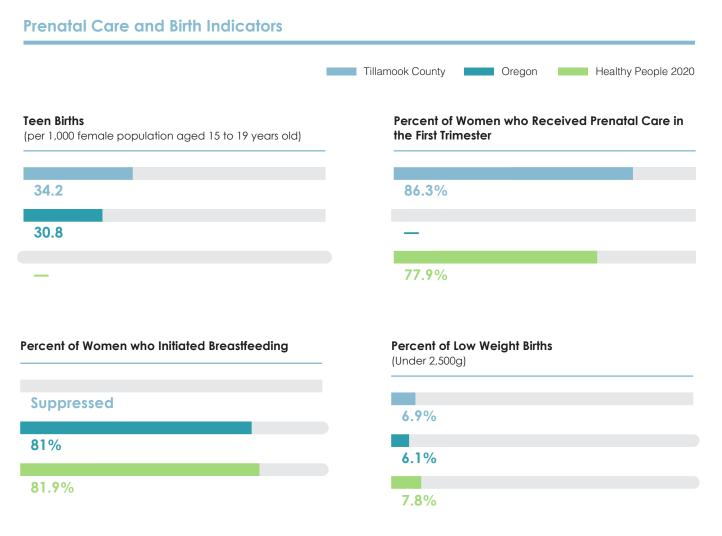
#### How is the Region Doing?

- For every 10,000 children, there are 14.7 Head Start Facilities in Tillamook County. This rate is higher than the state estimate 9.1 per 10,000 children.
- Tillamook County's unemployment rate is at 3.4%. This percent is slightly higher than the state rate of 3.3%. Tillamook County (14.4%) has a higher percentage of Young People Not in School and Not Working, youth ages 16-19 years, as compared to the state (7.2%).
- Tillamook County has a higher percentage of person's living in poverty (22.9% total population and 15.5% of children) compared to the state (19% and 14.9%, respectively).
- Tillamook County has lower percentage of populations receiving Public Assistance Income (3%) as compared to the state estimate (3.9%). However, Tillamook County has a higher percentage of the population receiving SNAP (18.9%) as compared to the state estimate (18.6%).
- Within the homeless population, Tillamook County had higher total homeless population (8.7 per 1,000) and K-12 enrolled students (80.9 per 1,000) as compared to the state (3.4 and 39.0, respectively).

## **Health System**

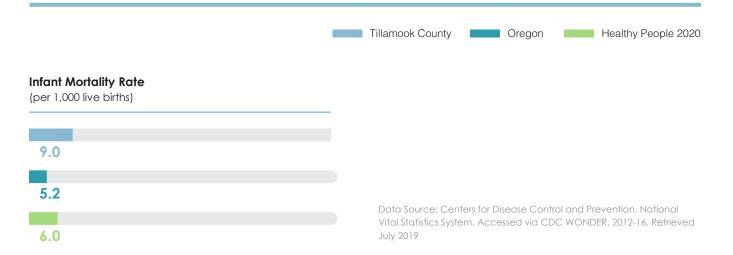
A strong health system is one in which patients receive efficient coordinated care for a variety of illnesses and appropriate follow-up care to prevent unnecessary hospitalizations. In order to strengthen linkages to care, we must first understand the current state of our health system. This begins by understanding the outcomes associated with receiving or not receiving good maternal health care, as well as how one accesses the health care system.

Live births are an indication of population growth and demand on a community's existing resources, infrastructure, schools, and the health care system/services. It is important to understand the infrastructure as it is the foundation. An adequate health care system is capable of providing preventive, diagnostic, and treatment care according to the requirements of the people being served. Tillamook County has a higher teen birth rate at 34.2 in comparison to the state estimate at 30.8.



Data Source: Centers for Disease Control and Prevention, National Vital Statistics System. Accessed via CDC WONDER. 2012-16. Retrieved July 2019

#### **Prenatal Care and Birth Indicators**



"Early prenatal care," is care started in the 1st trimester (1-3 months). Adequacy of prenatal care calculations are based on the Adequacy of Prenatal Care Utilization Index (APNCU), which measures the utilization of prenatal care based on the timing of initiation of such care using the month prenatal care began as reported on the birth certificate and the ratio of the actual number of visits reported on the birth certificate to the expected number of visits. These indicators are relevant because engaging in prenatal care decreases the likelihood of maternal and infant health risks. These indicators can also highlight a lack of access to preventive care, a lack of health knowledge, insufficient provider outreach, and/ or social barriers preventing utilization of health care services. For indicators of prenatal care denoted in the graphs (early first trimester prenatal care) Tillamook County (86.3%) demonstrated a higher proportion of woman receiving care as compared to the state at xx% and meets the Healthy People 2020 performance target of 77.9%. Tillamook County has a higher than state average rate of women smoking during pregnancy which is a big contributing factor to low birth weight.

Breastfeeding has many health benefits for both the mother and infant. Breastfeeding protects against diarrhea and common childhood illnesses such as pneumonia, and may also have longer-term health benefits, such as reducing the risk of overweight and obesity in childhood and adolescence. Figures for Tillamook County are unavailable for women who initiated breastfeeding. However, in the state of Oregon the state is 81% and the Healthy People 2020 performance is 81.9% of infants to have "ever been breastfeed."

Low birth weight is indicative of the general health of newborns and often a key determinant of survival, health, and development. Infants born at low birth weights are at a heightened risk of complications, including infections, neurological disorders, Sudden Infant Death Syndrome, and even chronic diseases. The Healthy People 2020 goal is for 7.8% or less of infants born with weights below 2,500 grams. Tillamook County had a higher proportion of low birth weights at 6.9% than the state estimate of 6.1%.

Finally, the infant mortality rate (IMR) is critical as it is indicative of the existence of broader issues pertaining to access to care and maternal child health. Such rates can further provide us metrics of community health outcomes and areas of needed services and interventions. Tillamook County had higher rates of mortality rates per 1,000 live births at 9. This rate is higher than the state estimate at 5.2 and the Healthy People Rate goal of 6.0.

#### Access to Health Care

Access to health care is arguably the most critical component of measuring community health. Access can be measured at both the individual level (i.e. health insurance coverage, Medicaid coverage) and at the system level (i.e., primary care provider rate, health professional shortage areas). When an individual has the means to secure treatment and quality comprehensive treatment is readily available, then access to health care is highest. Understanding provider rates per 100,000 population can be useful for determining areas in most need of providers and potential stresses on existing providers.

Across each provider indicator (dental, mental health, and primary care), Tillamook County recorded lower proportions of providers to population for dentist (44.9) mental health providers (247.3) and primary care providers (68.9) than the state.

	Tillamook County	Oregon
Dentists Rate per 100,000 Population	44.9	79.3
Mental Health Care Provider Rate per 100,000 Population	247.3	476.9
Primary Care Provider Rate per 100,000 Population	68.9	92.4

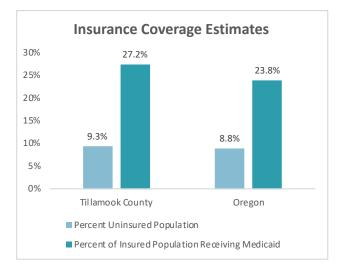
Access to Health Care

Note: Rates in red are worst outcomes as compared to the state. Data Source: Robert Wood Johnson Foundation (2019). County Health Rankings and Roadmaps. Retrieved July 2019 from http://www.countyhealthrankings.org

#### Health Insurance

Health insurance coverage is also an important indicator to consider when determining the health of a community or health system. Lack of insurance is a key barrier to health care access, regular primary care, specialty care, and other health services, contributing to poor health status. Additionally, knowing the proportion of the population receiving Medicaid is important. This information allows for an assessment of vulnerable populations most likely to have multiple health access, health status, and social support needs. When combined with poverty data, providers can use this measure to identify gaps in eligibility and enrollment.

Tillamook County has the largest proportion of persons who are uninsured (9.3%) and percentages of persons covered through the Medicaid program (27.2%) as compared to the state estimates (8.8% and 23.8%, respectively).



Data Source: CARES Engagement Network (2019). US Census Bureau, American Community Survey. 2013-17. Retrieved July 2019 from https://engagementnetwork.org/assessment/

#### **Federally Qualified Health Centers**



Federally Qualified Health Centers (FQHCs) are community assets that provide health care to vulnerable populations and they receive extra funding from the federal government to promote access to ambulatory care in areas designated as medically underserved. Tillamook County boasts higher rates of FQHCs to population (15.8 per 100,000) as compared to the state estimate (4.3 per 100,000).

Data Source: CARES Engagement Network (2019). US Department of Health & Human Services, Center for Medicare & Medicaid Services, Provider of Services File. December 2018. Retrieved July 2019 from https:// engagementnetwork.org/assessment/

#### **Preventable Hospital Events**

Ambulatory or primary care sensitive conditions (ACSCs) are those conditions for which hospital admission could be prevented by interventions in primary care. This indicator reports the discharge rate (per 1,000 Medicare enrollees) for conditions that are ACSCs. ACSC conditions include pneumonia, dehydration, asthma, diabetes, and other conditions which could have been prevented if adequate primary care resources were available and accessed by those patients. This indicator is relevant because analysis of ACS discharges demonstrates a possible "return on investment" from interventions that reduce admissions through better access to primary care resources. Tillamook County (40.9) has a higher discharge rate for ACS as compared to the state estimate (33.9) per 1,000 Medicare enrollees

#### Ambulatory Care Sensitive Condition Discharge Rate Per 1,000 Medicare Enrollees

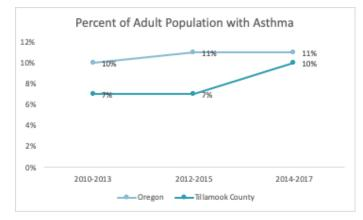
Tillamook County	Oregon
40.9	33.9

Note: Rates in red are worst outcomes as compared to the state. Data Source: CARES Engagement Network (2019). Dartmouth College Institute for Health Policy & Clinical Practice, Dartmouth Atlas of Health Care. 2015. Retrieved July 2019 from https:// engagementnetwork.org/assessment/

#### Asthma

Air quality is of great concern to many of the residents in the region and can have detrimental effects on respiratory health. Having asthma can affect a person in many ways. For some people, asthma is a minor nuisance. For others, it can be a major problem that interferes with daily activities and may lead to a life-threatening asthma attack.

From 2010-2017, Tillamook County had lower proportions of adults with asthma than the state estimate. In addition, examination of trends reveals that Tillamook County has lower rates for asthma hospitalization per 100,000 at 4.9 as compared to the state at 26.3. It is important to note that the figures are deemed unreliable due to small numbers in Tillamook County.



Data Source: 2019 Regional Health Assessment & Regional Health Improvement Plan 2019.

#### Asthma Hospitalizations, Rate per 100,000

Tillamook County	Oregon
4.9*	26.3

Note: \* numbers deemed unreliable due to small numbers. Data Sources: Oregon Health Authority. Asthma Hospitalizations, 2017. Retrieved July 2019 from https://www.oregon.gov/oha/PH/HEALTHYENVIRONMENTS/ TRACKINGASSESSMENT/ENVIRONMENTALPUBLICHEALTHTRACKING/Pages/ EPHT-Indicator-Asthma.aspx

#### Mortality

Health status and health care utilization measures are central indicators of the performance of the health care system. Health status measures the level of wellness and illness, while health care utilization is the use of services by people for the purpose of preventing and curing health problems. The leading causes of death in the United States are overwhelmingly the result of chronic and preventable disease. Nearly 75% of all deaths in the United States are attributed to ten causes, with the top three of these accounting for over 50% of all deaths. According to the Centers for Disease Control and Prevention, the top three causes of death in the U.S. in 2016 were from heart disease, cancer, and unintentional injuries.

#### **Causes of Death - Tillamook County**

(Age-Adjusted Rates per 100,000 Population)

	Tillamook County	Oregon
Cancer	27%	22%
Heart Disease	18%	19%
Chronic Lower Respiratory Disease	9%	6%
Alzheimer's	3%	5%
Unintentional Injury	6%	6%
Diabetes	4%	3%
Stroke	5%	2%
Suicide	2%	2%
Alcohol-induced deaths	3%	2%
Drug Induced Deaths	2%	2%

Data Source: Regional Health Assessment & Regional Health Improvement Plan 2019. Region includes: Clatsop, Columbia, and Tillamook Counties

The top three leading causes of death for Tillamook County are cancer, heart disease, and chronic lower respiratory disease. The cancer death rate is higher than state of Oregon (195 deaths per 100,000). In Tillamook County, the cancer death rate (310 deaths per 100,000) is nearly 60 percent higher than Oregon's rate.

Other causes of death where Tillamook County has higher percentages than state estimates per 100,000 include stroke, alcohol-induced deaths and diabetes.

#### How is the region doing?

- Across each provider indicator (dental, mental health, and primary care), Tillamook County recorded lower proportions of providers to population for dental (44.9) mental health providers (247.3) and primary care providers (68.9) than the state.
- Tillamook County has the largest proportion of persons who are uninsured (9.3%) and percentages of persons covered through the Medicaid program (27.2%) as compared to the state estimates (8.8% and 23.8%, respectively).
- Tillamook County boasts higher rates of FQHCs to population (15.8 per 100,000) as compared to the state estimate (4.3 per 100,000).
- Tillamook County (40.9) has a higher discharge rate for ACS as compared to the state estimate (33.9) per 1,000 Medicare enrollees.
- The top three leading causes of death for Tillamook County are cancer, heart disease, and chronic lower respiratory disease. The cancer death rate is higher than state of Oregon (195 deaths per 100,000). In Tillamook County, the cancer death rate (310 deaths per 100,000) is nearly 60 percent higher than Oregon's rate.

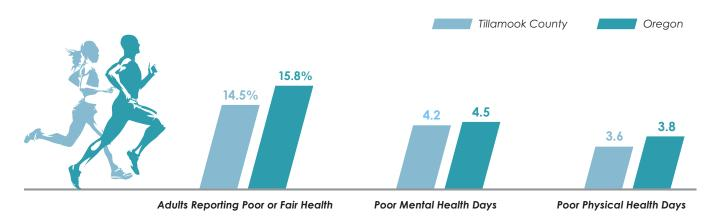
## Public Health and Prevention

Public health is the science of protecting and improving the health of people and their communities. This work is achieved by promoting healthy lifestyles, researching disease and injury prevention, and detecting, preventing and responding to infectious diseases. When these factors are addressed, a community will enjoy an overall higher level of physical and emotional well-being.

#### **Health Status**

Health status is determined by more than the presence or absence of any disease. It is comprised of a number of factors, including measures of healthy life expectancy, years of potential life lost, self-assessed health status, chronic disease prevalence, measures of functioning, physical illness, and mental well-being. These measures go hand-in-hand with measures related to health behaviors such as physical activity, nutrition, and alcohol consumption. Measuring health behaviors provides a deeper understanding of health status.

When looking at overall health status, Tillamook County had a lower proportion of adults who rate their health as "fair" or "poor" at 14.5% as compared to the state estimate of 15.8%. In addition, Tillamook County also had the lowest poor physical health days within a reported 30-day period and number of poor mental health days reported in a 30-day period as compared to the state estimates at 3.8 and 4.5, respectively.



Data Source: Robert Wood Johnson Foundation (2019). County Health Rankings and Roadmaps. Retrieved May 2019 from http://www. countyhealthrankings.org

#### **Physical Activity**

Increased physical activity is associated with lower risks of type 2 diabetes, cancer, stroke, hypertension, cardiovascular disease, and premature mortality, independent of obesity. Individuals who live closer to sidewalks, parks, and gyms are more likely to exercise. In Oregon, 15.2% responded affirmatively to the question: "During the past month, other than your regular job, did you participate in any physical activities or exercises such as running, calisthenics, golf, gardening, or walking for exercise?" In Tillamook County, the percentage of people who answered yes to this same question was 18.1

#### **Physical Activity**

Increased physical activity is associated with lower risks of type 2 diabetes, cancer, stroke, hypertension, cardiovascular disease, and premature mortality, independent of obesity. Individuals who live closer to sidewalks, parks, and gyms are more likely to exercise. In Oregon, 15.2% responded affirmatively to the question: "During the past month, other than your regular job, did you participate in any physical activities or exercises such as running, calisthenics, golf, gardening, or walking for exercise?" In Tillamook County, the percentage of people who answered yes to this same question was 18.1

When considering populations who have adequate access to locations for physical activity, figures vary between the county and state. Access to exercise opportunities is defined as the percentage of individuals in a county who live reasonably close to a location for physical activity. Locations for physical activity are defined as parks or recreational facilities. Tillamook County had had the highest percentage of individuals with adequate access to exercise opportunities at 91.4% as compared to the state estimate at 88.3%.

#### **Chronic Disease**

Successfully managing risk factors for chronic diseases is important for preventing unnecessary hospitalizations. According to the Centers for Disease Control and Prevention (CDC), six in ten Americans live with at least one chronic disease, like heart disease, cancer, stroke, or diabetes. These and other chronic diseases are the leading causes of death and disability in America, and they are also a leading driver of health care costs.

Tillamook County Medicare population has the lower rates of depression (15%), diabetes (20.9%), heart disease (18.4%) and high blood pressure (41.3%) as compared to the state estimates. The highest percentages were that of obesity at 29.7% as compared to the state at 28.2%

#### Chronic Disease Indicators

	Tillamook County	Oregon
Adults with a Body Mass Index Greater than 30	29.7%	28.2%
Medicare Population with Depression	15%	16.8%
Medicare Population with Diabetes	20.9%	21.1%
Medicare Population with Heart Disease	18.4%	19.2%
Medicare Population with High Blood Pressure	41.3%	43.9%

Note: Percentages in red are worst outcomes as compared to the state. Percentages in green are outcomes better than the state. Data Source: CARES Engagement Network (2019). Centers for Disease Control and Prevention, National Center for Chronic Disease Prevention and Health Promotion. Centers for Medicare and Medicaid Services. 2017. Retrieved July 2019 from https:// engagementnetwork.org/assessment/

#### **Sexually Transmitted Infections**

Sexually transmitted infections (STIs) are passed from one person to another through intimate physical contact and from sexual activity. STIs are very common. The causes of STIs are bacteria, parasites, yeast, and viruses. In fact, CDC averages 20 million new infections occur every year in the United States. Understanding the rate of STIs are important because they are measures of poor health status, indicate a lack of sexual health education, and indicate the prevalence of unsafe sex practices.

Tillamook County had lower rates per 100,000 population for chlamydia (148.1) and gonorrhea (11.7) incidence, as well as HIV (108.9) prevalence compared to the state estimates.

	Tillamook County	Oregon
Chlamydia Incidence	148.1	432.5
Gonorrhea Incidence	11.7	108
HIV Prevalence	108.9	193.7

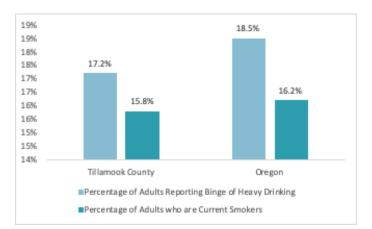
#### Rate per 100,000 Population

Note: Rates in green are est outcomes as compared to the state. Data Source: CARES Engagement Network (2019). US Department of Health & Human Services, Health Indicators Warehouse. Centers for Disease Control and Prevention, National Center for HIV/AIDS, Viral Hepatitis, STD, and TB Prevention. 2016 and 2015. Retrieved July 2019 from https:// engagementnetwork.org/assessment/

#### **Alcohol and Tobacco Use**

Alcohol and/or tobacco use has major adverse impacts on individuals, families and communities. The effects of abuse are cumulative, contributing to costly social, physical, mental, and public health problems.

According to recent averages, Tillamook County (17.2%) fared better than the state estimate (18.5%) for percentage of adults who engaged in binge or heavy drinking within the last 30 days. Tillamook County (15.8%) also had a lower percentage of adults who are current smokers in comparison to the state estimate (16.2%).



Data Source: Robert Wood Johnson Foundation (2019). County Health Rankings and Roadmaps. Retrieved July 2019 from http://www. countyhealthrankings.org

#### How is the Region Doing?

- Tillamook County had the largest proportion of adults who rate their health as "fair" or "poor" at 14.5% as compared to the state estimate of 15.8%. In addition, Tillamook County also had the highest number of poor physical health days within a reported 30-day period and the highest number of poor mental health days reported in a 30-day period as compared to the state estimates at 3.8 and 4.5, respectively.
- Tillamook County Medicare population has the lowest rates of depression (15%), diabetes (20.9%), heart disease (18.4%) and high blood pressure (41.3%) as compared to the state estimates. The highest percentages were that of obesity at 29.7% as compared to the state at 28.2%.
- Tillamook County had lower rates per 100,000 population for chlamydia (148.1) and gonorrhea (11.7) incidence, as well as, HIV (108.9) prevalence as compared to the state estimates.
- Tillamook County (17.2%) fared better than the state estimate (18.5%) for percentage of adults who engaged in binge or heavy drinking within the last 30 days. Tillamook County (15.8%) also had a lower percentage of adults who are current smokers in comparison to the state estimate (16.2%).

## **Physical Environment**

We interact with the environment constantly, therefore our physical environment can affect our health behaviors, quality of life, years of healthy life lived, and health disparities. The World Health Organization (WHO) defines environment, as "all the physical, chemical, and biological factors external to a person, and all the related behaviors." This can include air quality and exposure to toxic substances as well as the built environment (human-made surroundings) and housing.

#### **Retail Food Environment**

Understanding the retail food environment is important to determining access to healthy foods for populations and overall environmental influences on dietary behaviors.

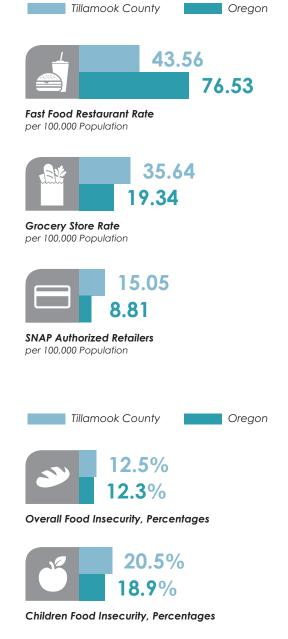
Three indicators are important to consider: the fast food restaurant rate, the grocery store rate, and the number of retailers authorized to accept Supplemental Nutrition Assistance Program benefits (all calculated as establishments per 100,000 population). Areas with a high fast food rate, low grocery store rate, and low SNAP authorized retailers will inevitably have populations with higher rates of food insecurity, due to lack of access to healthy and affordable foods. Tillamook County fared better than the state estimate for fast food restaurant (43.56) grocery store rate (35.64) and SNAP authorized retailer (15.05) rates per 100,000 population.

Data Source: CARES Engagement Network (2019). US Census Bureau, County Business Patterns. Additional data analysis by CARES. 2016. US Department of Agriculture, Food and Nutrition Service, USDA - SNAP Retailer Locator. Additional data analysis by CARES. 2019. Retrieved July 2019 from https:// engagementnetwork.org/assessment/

#### **Food Insecurity**

The US Department of Agriculture defines food insecurity as a lack of access, at times, to enough food for an active, healthy life for all household members and limited or uncertain availability of nutritionally adequate foods. Food insecurity may reflect a household's need to choose between important basic needs, such as housing or medical bills, and purchasing nutritionally adequate foods.

Food insecurity averages in Tillamook County for the overall population (12.5%) and children (20.5%) are higher than reported averages for the state (12.3% and 18.9%, respectively).



Data Source: Feeding America (2017). Map the Meal Gap, Online Tool. Retrieved July 2019 from http://map.feedingamerica.org/.

#### **Built Environment**

The term "built environment" refers to the human-made surroundings that provide the setting for human activity, ranging in scale from buildings to parks. It has been defined as "the human-made space in which people live, work, and recreate on a day-to-day basis." Factors to consider include access to recreational facilities and fitness centers and access to broadband internet access. Access to high-speed internet is important because access to technology opens up opportunities for employment and education. Access to recreational facilities encourages physical activity and other healthy behaviors.

Tillamook County has the highest access to high-speed internet at 95% and the fewest recreational facilities at 3.96 per 100,000 population as compared to the state at 93.5% and 12.35, respectively.



Data Source: CARES Engagement Network (2019). National Broadband Map. Dec. 2017. US Census Bureau, County Business Patterns. Additional data analysis by CARES. 2016. Retrieved July 2019 from https:// engagementnetwork.org/assessment/

#### How is the region doing?

- Tillamook County fared better than the state estimate for fast food restaurant (43.56) grocery store rate (35.64) and SNAP authorized retailer (15.05) rates per 100,000 population.
- Food insecurity averages in Tillamook County for the overall population (12.5%) and children (20.5%) are higher than reported averages for the state (12.3% and 18.9%, respectively).
- Tillamook County has the highest access to high-speed internet at 95% and the fewest recreational facilities at 3.96 per 100,000 population as compared to the state at 93.5% and 12.35, respectively.

## Voices from the Community

A CHNA would not be complete without hearing from the local community. Those chosen to provide input, represent the diversity of our community and those who are medically under-served, low-income and minority populations.

#### Overview

From April 22, 2019 to June 12, 2019, focus groups, key informant interviews and surveys were administered. Approximately 131 people were surveyed to obtain input from the community in the form of 2 focus groups (with a total of 33 focus group participants), 17 key informant interviews and 81 people responded to the online survey. A full description of key informants and focus group participants can be found in the Appendix D of this document.

#### **Focus Groups**

Focus group participants were residents who live in Tillamook County and use various services offered in the county. Populations represented by focus group members included low-income, homeless/at-risk and a group of stakeholders from an array of agencies who serve families, low-income, domestic abuse woman and other sectors. A full description focus group participants can be found in Appendix E.

#### **Key Informant Interviews**

Key informant interviews were comprised of community leaders representing a broad range of organizations such as school districts, non-profits, and community resource centers. Among the key informants were Project and School Resources Coordinators, Executive Directors, CEO's, College Presidents, School Superintendents of agencies that provide a wide range of services to the residents in Tillamook County.

#### Survey

Individuals who participated in the survey shared similarities with people who participated in the key informant interviews and focus groups. Majority of the survey respondents lived in Tillamook County (97%), and only 2% reported living outside the county boundaries. There were participants from various Tillamook County zip codes including 97101, 97107, 97112, 97118, 97122, 97130, 97131, 97134, 97135, 97136, 97141, 97143, 97147, 97367, 97370, which represent many cities across the county. Interestingly, 76% of participants rated their own physical health as good or excellent, while 59% rated their communities health as fair, 29% as good, and 11% as poor.

#### Methodology

To determine focus groups and key informants, Adventist Health Tillamook team members were provided with a list of sample sectors for consideration that included: community-based organizations, local business, foundation/funders, school board/district, city council, public health department, law enforcement, legal, faith-based organizations, and hospital leaders. Additionally, they were asked to consider the following criteria:

- Does this person represent a vulnerable population?
- Does this person represent the uninsured/underinsured population?
- Does this person's role transcend over more than one county?
- Do we have representation from all sectors?
- Does it meet the requirement of community health needs assessments?
- Does this person's role cross sectors?

Additionally, they were asked to consider the following populations for inclusion in focus groups: those dealing with mental health issues or substance abuse, minority, low income, uninsured/underinsured, and youth. While members considered potential groups and venues, they were asked to keep the following criteria in mind:

- Does this focus group represent a medically underserved, low income, or minority population(s)?
- Can this focus group speak to pressing health care issues in our community (i.e. children's health, mental health, or access to care)?
- Does this focus groups represent diverse populations or health issues?
- Can this focus group speak to the social determinants of health in our community?

Finally, 2019 Tillamook CHNA committee team members were encouraged to send survey links to any partner organizations that did not make the key informant list. In addition, a press release was issued to bring awareness of the survey for broader community participation.

#### **Objectives**

Through engaging the community our objective was to discover strategies in which our hospital could collaborate to better serve communities and elevate the health status of our region. To better understand the needs, the focus groups and key informant interviews concentrated on these themes:

- Does this person represent a vulnerable population?
- Does this person represent the uninsured/ underinsured population?
- Does this person's role transcend over more than one county?

- Do we have representation from all sectors?
- Does it meet the requirement of community health needs assessments?
- Does this person's role cross sectors?

#### Findings — Significant Health and Social Needs

The focus groups, key informants, and surveys contained questions about the most significant health needs in the community. Based on those responses, prioritization was given to issues most frequently mentioned in all three data sources. The top five mentioned below are a combination of all three data sources based on frequency of response. The overarching themes based on the amount of times the issue was mentioned across all three data sources:

#### Table 1. Most Frequently Mentioned Issues by Data Source Type

Focus Groups	Key Informant	Surveys
1. Access to health services: preventative care; services for senior population	Affordable Housing and Homelessness	Affordable Housing
<ol> <li>Social Issues (i.e. transportation, safety, housing, homelessness, poverty, income)</li> </ol>	Safe Environment	Chronic Disease (i.e. diabetes, cancer, asthma)
3. Prevention and management of chronic diseases (i.e. physical activity, nutrition, diabetes, obesity)	Access to Health Services (i.e. dental, vision, mental health)	Healthy Food Access (i.e. food insecurity)
<ol> <li>Mental Health Services (including substance use, facilities treatment)</li> </ol>	Affordable Housing and Homelessness	Affordable Housing
5. Services for Children (i.e. summer programs, fee-based sports and activities recreational activities, childcare	Health Services Awareness & Health Education (i.e. sharing and raising awareness of community resources, nutrition, exercise)	Access to Affordable Healthcare

The priority needs were identified by first creating codebooks based on the focus group, key informant interviews, and open text responses from the online survey. The codebooks assisted in combining the separate themes for comparison and analysis. The three sources were coordinated to supply richer interpretation when applicable. Using secondary sources, county information was gathered and compared with the themes found in the focus groups, key informant interviews, and surveys. Table 1 displays the separate ranking of most frequently mentioned health issues by focus group, key informant interview, and online surveys and corresponding data from the secondary sources.

#### Visions of a Healthy Community

The main themes surrounding the vision of a healthy community included access to parks and recreation, affordable health care and physicians, access to healthy foods and a safe community. A community that has access to farmers markets and community gardens within the community make it a healthy community according to focus groups and key informant responses. Consistent with focus group responses, key informants also mentioned housing as part of health community.

#### **Supporting Quotes**

"A healthy community really is one where there is opportunity for everyone to have their basic needs met."

"Farmers markers, fresh foods instead of food that's been shipped thousands of miles."

"I think it should obviously not only have good healthcare opportunities for people of all ages and with different specialties needed, but also opportunities to encourage healthy lifestyles and educational opportunities to give people options of what they can do to be healthier and take more of an initiative in their health care."

#### Health and Social Needs of Children

Among key informant interviews and focus groups, participants felt access to affordable childcare, dental and vision services and opportunities to physical activities were among the top needs identified for children. Survey respondents indicated the top need for children were: safe and affordable housing, access to healthy foods, early educational resources/daycare/ academic after-school programs, opportunities to engage in physical activities and access to mental health. Other topics mentioned were ADA services, economic stability and homelessness.

#### **Supporting Quotes**

"More activities for them, kids got to stay busy."

"We've got children who are part of households experiencing food insecurity and lack of housing."

"Another thing that I think is lacking for children is for kids with special needs for the schools. I have a disabled son and the school he currently goes to is severely lacking."

#### **Existing Community Assets and Resources**

The most commonly mentioned community assets and resources for focus groups and key informants were organizations such as the YMCA, CARE and food banks such as the North County Food Bank. In addition, services offered by WIC, Meals on Wheels, Helping Hands and the woman and men's shelter are valuable assets in the community.

#### **Supporting Quotes**

"We do have a Helping Hands, it's a homeless shelter for both men and women...The problem is there's not that many [housing] units to meet the needs of all the people who income-wise will qualify."

"WIC and Healthy Families. Through Healthy Families, they give incentives for every doctor visit you go to- they give you Amazon credits up to \$400."

#### **Barriers to Access**

The highest responses to barriers include limited resources available, transportation, mental and behavioral health, rehab facilities and limited disposable income were mentioned from key informant and focus groups.

#### **Supporting Quotes**

"We're such a small community that we kind of have one of everything and so there's only so much capacity to serve in all of our different health resources."

"Rehab here. We need that here. We need a rehab center here." "Transportation for elderly and poor that live in remote rural regions."

"I would say that some of the barriers are awareness of what those supports, and services are, and not just health care."

#### **Perception and Opportunities**

Focus group participants and key informants were asked their perception of the organizations involved in the CHNA and were asked to offer any suggestions for new activities or strategies. A common theme for opportunities was around increased collaboration, availability of services in the community and improvement on mental health education.

#### **Supporting Quotes**

"Better collaboration between organizations and offering of services across all agencies."

"I think that by working together effectively to seek outside funding and outside investment to solve for some of these big issues."

"Anything major, they have to go out of the valley, they can't be helped here."

"As a country, state, and nation, we must do a better job of educating people that mental health conditions are a disease and can be treated."

## Prioritization of Health Needs

#### Priority health issue and baseline data

On September 30, 2019 the 2019 Tillamook CHNA Workgroup met to collectively review the findings of this assessment and prioritize the top priority needs for Tillamook County over the next three years.

#### **Identified Community Health Needs**

Priority Health Issue	Data (Primary and Secondary)
Housing and Homelessness (including poverty)	Affordable housing and homelessness were identified as a health need among the participants of the focus groups, key informant interviews, and surveys.
	A lack of affordable housing and the limited scale of housing assistance programs have contributed to the current housing crisis and to homelessness.
	According to the National Low-Income Housing Coalition in Oregon, the Fair Market Rent (FMR) for a two-bedroom is \$1,194.
	In Tillamook County, 33.8% of households exceed 30% of total household income and 33.3% have substandard housing conditions
	Within the homeless population, Tillamook County (8.7) had a higher rate as compared to the state (3.4) per 1,000 population .
	Tillamook County's unemployment rate is at 3.4% which is slightly higher than the state rate of 3.3%.
<ul><li>Physical Environment</li><li>Safety</li><li>Access to parks/</li></ul>	Participants from key informant interviews, focus groups, and surveys mentioned a few social issues as areas of need in the community including the high rates of poverty, limited transportation, increased neighborhood safety, and more parks and recreation center.
recreational facilities	Tillamook County has 3% of the population receiving Public Assistance Income.
	Tillamook County has a higher percentage of the population receiving SNAP (18.9%) as compared to the state estimate (18.6%).
	Tillamook County has the fewest recreational facilities at 3.96 per 100,000 population as compared to the state at 12.35 per 100,000 population.

Priority Health Issue	Data (Primary and Secondary)
	The need for access to mental health services was mentioned among participants in focus groups, key informant interviews, and surveys. Tillamook County has a 15% depression rate, higher than
Mental Health	state estimate.
<ul> <li>Access to providers and rehab facilities</li> <li>Treatment</li> <li>Trauma Informed care</li> </ul>	According to the Centers for Disease Control and Prevention, Injury is the leading cause of death for children and adults between the ages of 1 and 45. Injury not only includes violence, but also unintentional injuries, such as harm caused by motor vehicle crashes. Considering the various conditions and experiences among the homeless population, majority suffer from chronic homelessness, mental illness, or substance abuse. Tillamook County has rate of depression (15%),
Prevention and Management of Chronic Diseases Diabetes Obesity	Opportunities that promote healthy lifestyles such as access to outdoor activities, community safety, nutrition, and chronic disease (i.e. diabetes, obesity, cancer) were mentioned among focus groups, key informant interviews, and survey participants.
<ul><li>Cancer</li><li>Physical activity</li><li>Nutrition</li></ul>	Tillamook County had the highest percentage of individuals with adequate access to exercise opportunities at 91.4% as compared to the state estimate at 88.3%. Tillamook County has higher rates of diabetes (20.9%), heart
	<ul> <li>disease (18.4%) as compared to the state estimates.</li> <li>Tillamook County had higher percentage of obesity at 29.7% as compared to the state at 28.2%.</li> <li>The top three leading causes of death for Tillamook County are cancer, heart disease, and chronic lower respiratory disease.</li> </ul>

The cancer death rate is higher than state of Oregon (195 deaths per 100,000).

#### **Priority Health Issue**

#### Data (Primary and Secondary)

Access to Health Care

- Dental health
- Vision health
- Transportation
- Affordable coverage
- Preventative care

Access to healthcare that is both affordable and local was mentioned by participants in the surveys and key informant interviews.

Across each provider indicator (dental, mental health, and primary care), in Tillamook County recorded lower proportions of providers to population for dentist (44.9) mental health providers (247.3) and primary care providers (68.9) than the state.

Tillamook County has the largest proportion of persons who are uninsured (9.3%) and percentages of persons covered through the Medicaid program (27.2%) as compared to the state estimates (8.8% and 23.8%, respectively).

Tillamook County has the largest proportion of persons who are uninsured (9.3%) and percentages of persons covered through the Medicaid program (27.2%) as compared to the state estimates (8.8% and 23.8%, respectively).

**Process and Criteria** 

On September 30, 2019, the Tillamook CHNA Workgroup met to collectively review the findings of this assessment and determined the top priority needs that all involved will address over the next three years. Stakeholders agreed on the criteria below to consider when making a decision. The criteria listed recognize the need for a combination of information types (e.g, health indicators and primary data) as well as consideration of issues such as practicality, feasibility, and mission alignment.

- Addresses disparities of subgroups
- Availability of evidence or practice-based approaches
- Existing resources and programs to address problems
- Feasibility of intervention
- Identified community need
- Importance to community

- Magnitude
- Mission alignment and resources of hospitals
- Opportunity for partnership
- Opportunity to intervene at population level
- Severity
- Solution could impact multiple problems

After tallying the results, there was a discussion to validate the needs. The top priority needs for 2019-2022 are:

#### **Housing and Homelessness**

(including poverty)

#### **Mental Health**

- Access to providers and rehab facilities
- Treatment
- Trauma informed care

#### Access to Health Care

- Dental health
- Vision health
- Transportation
- Affordable insurance
- Preventative care

#### **Prevention and Management of Chronic Diseases**

- Diabetes
- Obesity
- Cancer
- Physical activity
- Nutrition

#### **Physical Environment**

- Safety
- Access to parks/recreational facilities

## Addressing Identified Needs

#### **Plan development**

Adventist Health Tillamook and partners will develop strategies to address each need identified in this community health needs assessment. Strategies will be documented in a community health improvement plan (CHIP). The CHIP will describe how the group plans to address the health needs and plans to commit, potential partners, and metrics used The CHIP will explain why.

The CHIP will describe the strategies intended to address the health needs and anticipated impact and partnerships. The improvement plan will be made available May 2020.

#### 2019-2022 prioritized needs:

#### **Housing and Homelessness**

(including poverty)

#### **Mental Health**

- Access to providers and rehab facilities
- Treatment

#### Access to Health Care

- Dental health
- Vision health
- Transportation

#### Trauma informed care

Preventative care

Affordable insurance

#### **Prevention and Management of Chronic Diseases**

- Diabetes
- Obesity
- Cancer

#### **Physical Environment**

- Safety
- Access to parks/recreational facilities

- Physical activity
- Nutrition

## 2016 Evaluation

Evaluating our efforts encourages accountability to the communities we serve and allows us to share our successes. This section evaluates the impact of actions that were taken to address the significant health needs identified in the prior community health needs assessment and associated implementation strategy (i.e. community health improvement plan). These outcomes are related to priority needs that were identified in the 2016 Adventist Health Tillamook CHNA cycle. The top health issues for the 2016-2019 CHNA were:

#### Access to Health Services

**Objective:** Improve top priority health care access issues through connecting uninsured patients with health insurance and financial assistance resources, recruiting and maintaining adequate numbers and types of healthcare providers, and providing services at the most appropriate level of care with navigation and follow up as needed.

#### Interventions:

- 1. Provide uninsured patients with assistance for obtaining health insurance information and/or coverage and access to financial assistance as needed, through clinic care coordinators and financial counselors.
- 2. Reduce medically underserved area designations through recruiting primary and specialty care providers identified as needed in the community, including but not limited to: family medicine, occupational health, internal medicine, otolaryngology/ENT, orthopedics, urology, hematology and oncology.
- 3. Strengthen access to primary care services and prevent hospitalizations and readmissions through improved follow-up for patients discharged from emergency and inpatient hospital services.
  - a. Enhance patient-centered primary care home services for AH Medical Group (AHMG) clinics through:
    - i. Extension of primary care appointments beyond standard 8-5 business hours.
    - ii. Follow up by clinic care coordinators within 48 hours of hospital discharge for patients scoring moderate to high intensity health risk to reduce preventable readmissions.
    - iii. Follow up of all patients seen in Emergency Department.
  - b. Work with community health and human services partners to strengthen follow-up for patients not seen through AHMG.
- 4. Provide urgent care services with availability beyond standard 8 am to 5 pm business hours to provide appropriate level of care patients with acuity levels 3-5; provide community education about which services to access for appropriate level of care.

#### Accomplishments:

Providers available – Primary and Specialty Care	Audiology, Cardiology, Family Medicine, General Surgery, Internal Medicine, Nephrology, Obstetrics/Gynecology, Occupational Medicine, Oncology, Ophthalmology, Orthopedic Surgery, Otolaryngology/ENT, Podiatry, Urgent Care
Increase in Urgent Care & Emergency Department Utilization	32,197 patients served, Emergency Department; 48,973 patients served, Urgent Care
Expansion of primary care hours available beyond 8-5	Urgent Care is open seven (7) days/week in Tillamook, Manzanita and Banks.
Education and Outreach	318 Education and Outreach Events with 5,675 total participants

#### **Behavioral Health**

Objective: Improve top priority access points through recruitment, screening, education and community awareness.

#### Interventions:

- 1. Provide consistent screening in emergency department and primary care settings for: depression; abuse and neglect; suicide.
- 2. Address identified behavioral health professional shortage through recruitment of full time MSW/LCSW with expertise in behavioral health, addictions, post-traumatic stress disorder (PTSD), other chronic conditions.
- 3. Offer Community Wellness Education and Outreach, such as Depression Recovery Program, an evidenced based lifestyle intervention program which identifies causes and interventions for depression in both young and seniors.
- 4. Collaborate with community health and human service partners to strengthen coordination of services to people with behavioral health concerns and/or drug, alcohol addictions. Examples: meetings with Tillamook Family Counseling Center and community multi-disciplinary teams; work with NW Disability & Senior Services; Faith in Action volunteer and Wellspring respite care services; Positive Youth Development Coalition, which has a focus area of suicide prevention for middle school and high school students.

#### Accomplishments:

Screening and Referral	Emergency Department: 849 screens; 849 referrals AH Clinics: 47,469 screens (unique patients); 2,015 referrals
Professional Services	Two (2) additional full-time LCSW hired, with services available in Manzanita, Tillamook, Pacific City and Lincoln City
Caregiver/Dementia Education	42 classes with 224 participants

#### **Children's Health**

**Objective:** Address top priority children's health needs through early identification of risks, treatment of identified concerns, and education and outreach to parents and child.

#### Interventions:

- 1. Continue leadership of annual, communitywide School Readiness for Tillamook County Kids (formerly Multimodular Preschool Exams) provided at no cost to all Tillamook County children ages 2-6 years that screens 12 areas of health and development.
- 2. Enhance health of children by using evidence-based guidelines for primary care well child visits provided through AHMG to include screenings for body mass index (BMI), ASQ (developmental screening) immunizations, nutrition, and First Tooth dental program. (initial fluoride and linkage with dental services as identified).
- 3. Collaborate with community health and human service partners to strengthen health related services to children and adolescents. Examples: Healthy Families, 4H, YMCA, Positive Youth Services Team and Columbia Pacific CCO.

School Readiness for Tillamook County Kids	338 children age 2-6 years served; 484 referrals made for professional services
Pediatric Services	18,913 pediatric patients served (non-duplicated)
SWAG Night Program	162 student wellness participants
Childbirth Preparation Classes	18 education classes with 144 participants

#### **Accomplishments:**

#### **Prevention of Chronic Disease**

**Objective:** Meet chronic health prevention needs identified by strengthening access to care, enhancing the continuum of care, supporting care coordination and navigation, and providing community wellness education that supports healthy lifestyle choices.

#### Interventions:

- 1. Strengthen the continuum of primary care services throughout Tillamook County in order to prevent, arrest/ manage, and even reverse symptoms of chronic disease.
  - a. Expand and enhance access to health care services (see prior section).
  - **b.** Grow AHMG clinic-based care coordination services, including identification of patients with health risks that would benefit from care management plans.
  - c. Offer clinic-based group wellness education sessions.

Provide urgent care services with availability beyond standard 8 am to 5 pm business hours to provide appropriate level of care patients with acuity levels 3-5; provide community education about which services to access for appropriate level of care.

- 2. Strengthen the continuum of specialty care services for preventable and chronic diseases such as cardiovascular, cerebrovascular (stroke), cancer, hypertension and diabetes.
  - a. Expand cardiovascular prevention and treatment services offered through affiliation with Northwest Regional Heart & Vascular to address: Congestive Heart Failure (CHF) clinic; INR coagulation clinic (also addresses stroke risk).
  - b. Expand cancer screening, prevention and treatment services offered through AHMG and the hospital's Outpatient Therapy Services to address: access to cancer screening such as mammography, cervical and colorectal cancer screening; navigation of and access to treatment services offered locally and regionally; support services for patients undergoing treatment.
- 3. Community Health & Wellness Outreach
  - a. Provide community health and wellness outreach through clinic-based care coordinators.
  - b. Provide evidence-based community wellness education and screenings through the hospital, including:
    - i. Complete Health Improvement Program (CHIP) twice for community; begin corporate program for one local employer (fee; financial assistance).
    - ii. Living Well with Chronic Disease self-management program quarterly (no charge).
    - iii. Monthly Wellness Screenings for cholesterol/blood sugar assessments around the county, as well as at Huckleberry Health Fair held annually at the Tillamook County Fair (low cost & no charge).

#### Accomplishments:

Chronic disease care coordination services	5,459 patients with care management plans
Continuum of specialty care services	63,669 specialty clinic visits 6,830 mammograms
Community wellness education & outreach	318 Education and Outreach Events with 5,675 total participants.
RetinaVue	Purchase of RetinaVue cameras for each of the AHMG primary care clinics to ensure that patients with a diagnosis of diabetes obtain their annual visual screening.
RetinaVue Screening (2018)	47 total screens (unique patients) 21% abnormal findings
RetinaVue Donation	Donation of two (2) RetinaVue cameras for the Rinehart Clinic (FQHC) and Tillamook County Community Health Centers (FQHC) to ensure that patients with a diagnosis of diabetes obtain their annual visual screening.
Community Paramedic	1,668 Community Paramedic home visits
Complete Health Improvement Program (CHIP)	39 classes with 657 participants
Diabetes Outreach & Education	45 classes with 598 participants



### 2019 CHNA approval

This community health needs assessment was adopted on 10/17/19 by the Adventist Health System/West Board of Directors. The final report was made widely available on December 31, 2019.

#### CHNA/CHIS contact:

Eric Swanson, President Adventist Health Tillamook 1000 Third Street Tillamook, OR 97141

Phone: (503)815-2106 Email: SwansoEM@ah.org

To request a copy, provide comments or view electronic copies of current and previous community health needs assessments or community benefit implementation strategies, please visit the Community Benefits section on our website at https://www.adventisthealth.org/ about-us/community-benefit/

# Appendix A: Qualifications of Consultants

HC2 Strategies, Inc. is a strategy consulting company that works with health systems and hospitals, physician groups, communities and other non-profit organizations across the country to connect and transform the health and well-being of their communities. They work to integrate the clinical and social aspects of community health to improve equity and reduce health disparities.

#### Laura Acosta, MPH, HC2 Strategies, Inc.

Laura Acosta has experience in healthcare administration, community-based activities, faith communities, and healthy communities initiatives. She provides leadership to various community-based activities focused on improving the quality of life for Inland Empire, California residents. She has extensive knowledge and experience with community benefits, community health needs assessments, and community health plans. Ms. Acosta earned her bachelor degree in Business Administration, and a Master in Public Health from Loma Linda University with a focus in policy and leadership. She has been involved in leadership programs with the Inland Empire Economic Partnership and Healthcare Executives of Southern California, and has been actively involved in experience design.

#### Jaynie Boren, HC2 Strategies, Inc.

Jaynie is a strategy and business development executive with more than 25 years of progressive leadership responsibility in planning, growing market share, creating new revenue opportunities, and facilitating relationships and joint ventures for independent hospitals, major integrated healthcare delivery systems and tertiary medical centers.

She has the ability to bring individuals with diverse interests together to achieve corporate and business objectives. Jaynie is an executive that can bring together her outstanding market research, planning, marketing, strategy, project development, implementation, and relationship building skills. She has documented success in building strategic plans and working with teams to assure implementation of goals.

#### James A. Martinez, Ed.D., MPH

James earned a master's degree in epidemiology and a doctoral degree in health education from Columbia University, NY. He is a population health data expert using data to tell the community story. He teaches courses in database design, cartography and GIS applications in public health practice at Loma Linda University Health. He is also a program manager of Research and Evaluation at San Bernardino County Superintendent of Schools, where he assists with leadership and integrating interactive data systems.

He also works on a community-lead partnership with local government on developing a countywide health improvement framework, and asset mapping applications to promote networks of healthy communities and real-time community health management platforms for hospital emergency department visits and solutions for preventing readmissions.

## Appendix B: Glossary of Terms

#### Ambulatory Care Sensitive Conditions (ACSC)

A set of 28 medical conditions/diagnoses "for which timely and effective outpatient care can help to reduce the risks of hospitalization by either preventing the onset of an illness or condition, controlling an acute episodic illness or condition, or managing a chronic disease or condition." Examples of ACSCs include:

- Angina
- Aspiration
- Asthma
- Cellulitis
- Congestive heart failure
- Constipation
- Convulsions/epilepsy
- COPD
- Dehydration and Gastroenteritis
- Dental conditions
- Diabetes complications
- Ear, nose and throat infections

- Gangrene
- Gastro-oesophageal reflux disease
- Hypertension
- Iron deficiency anemia
- Influenza
- Nutritional deficiencies
- Pelvic inflammatory disease
- Perforated/bleeding ulcers
- Pneumonia and other acute LRTI
- Tuberculosis and other vaccine preventable
- UTI/pyelonephritis

#### Benchmark

A benchmark is a measurement that serves as a standard by which other measurements and/or statistics may be measured or judged. A "benchmark" indicates a standard by which a community can determine whether the community is performing well in comparison to the standard for specific health outcomes.

#### **Community Resources**

Community resources include organizations, people, partnerships, facilities, funding, policies, regulations, and a community's collective experience. Any positive aspect of the community is an asset that can be leveraged to develop effective solutions.

#### **Federal Poverty Level**

The set minimum amount of gross income that a family needs for food, clothing, transportation, shelter and other necessities. In the United States, this level is determined by the Department of Health and Human Services and used to determine financial eligibility for certain federal programs. One can calculate various percentage multiples of the guidelines by taking the current guidelines and multiplying each number by 1.25 for 125 percent, 1.50 for 150 percent, etc. 150%, 200%, and 400% are included in the table below.

Persons in Family/ Household Size	Poverty Guideline (Level)	150% of the FPL	300% of the FPL	400% of the FPL
1	\$12,490	\$18,735	\$37,470	\$49,960
2	\$16,910	\$25,365	\$50,730	\$67,640
3	\$21,330	\$31,995	\$63,990	\$85,320
4	\$25,750	\$38,625	\$77,250	\$103,000
5	\$30,170	\$45,255	\$90,510	\$120,680
6	\$34,590	\$51,885	\$103,770	\$138,360
7	\$39,010	\$58,515	\$117,030	\$156,040
8	\$43,430	\$65,145	\$130,290	\$173,720

#### 2019 Poverty Guidelines for the 48 Continental United States, Annual Salary

For families/households with more than 8 persons, add \$4,420 for each additional person.

Persons in Family/ Household Size	Poverty Guideline (Level)	150% of the FPL	300% of the FPL	400% of the FPL
1	\$1,041	\$1,561	\$3,123	\$4,163
2	\$1,409	\$2,114	\$4,228	\$5,637
3	\$1,778	\$2,666	\$5,333	\$7,110
4	\$2,146	\$3,219	\$6,438	\$8,583
5	\$2,514	\$3,771	\$7,543	\$10,057
6	\$2,883	\$4,324	\$8,648	\$11,530
7	\$3,251	\$4,876	\$9,753	\$13,003
8	\$3,619	\$5,429	\$10,858	\$14,477

#### 2019 Poverty Guidelines for the 48 Continental United States, Monthly Salary

#### Federally Qualified Health Center

Federally Qualified Health Centers are community-based health care providers that receive funds from the Health Resources & Services Administration Health Center Program to provide primary care services in underserved areas. They must meet a stringent set of requirements, including providing care on a sliding fee scale based on ability to pay and operating under a governing board that includes patients. Federally Qualified Health Centers may be Community Health Centers, Migrant Health Centers, Health Care for the Homeless, and Health Centers for Residents of Public Housing.

#### **Focus Group**

A group of people questioned together about their opinions on an issue. For this CHNA, focus groups answered questions related to components of a healthy community and issues in their community.

#### Food insecurity

A lack of consistent access to food resulting in reduced quality, variety, or desirability of diet or multiple indications of disrupted eating patterns and reduced food intake.

#### **Housing Cost Burden**

Measures the percentage of household income spent on mortgage costs or gross rent. The US Department of Housing and Urban Development currently defines housing as affordable if housing for that income group costs no more than 30 percent of the household's income. Families who pay more than 30 percent of their income for housing are considered cost burdened; families who pay more than 50 percent of their income for housing are severely cost burdened.

#### **Health indicator**

A single measure that is reported on regularly and that provides relevant and actionable information about population health and/or health system performance and characteristics. An indicator can provide comparable information, as well as track progress and performance over time.

#### Healthy People 2020

Healthy People 2020 provides science-based, 10-year national objectives for improving the health of all Americans. For three decades, Healthy People has established benchmarks and monitored progress over time to encourage collaborations across communities and sectors, empower individuals toward making informed health decisions, and measure the impact of prevention activities.

#### Housing Units with Substandard Conditions

Housing that poses a risk to the health, safety or physical well-being of occupants, neighbors, or visitors. Substandard housing increases risk of disease, crime, social isolation and poor mental health. Substandard housing is associated with one or more of the following conditions:

- 1. Is dilapidated;
- 2. Does not have operable indoor plumbing;
- 3. Does not have a usable flush toilet inside the unit for the exclusive use of a family;
- 4. Does not have a usable bathtub or shower inside the unit for the exclusive use of a family;
- 5. Does not have electricity, or has inadequate or unsafe electrical service;
- 6. Does not have a safe or adequate source of heat;
- 7. Should, but does not, have a kitchen; or
- 8. Has been declared unfit for habitation by an agency or unit of government.

#### **Infant Mortality Rate**

Expressed as a rate per 1,000 births, this is defined as the death of a child prior to its first birthday (should be read, for example, as 7.8 infant deaths for every 1,000 births).

#### Low Birth Weight

Expressed as a rate per 1,000 births, this refers to infants born with a weight between 1,500 and 2,500 grams or between 3.3 and 5.5 pounds. Very low birth weight infants are born with a weight less than 1,500 grams.

#### **Prenatal Care**

Adequacy of prenatal care calculations are based on the Adequacy of Prenatal Care Utilization Index (APNCU), which measures the utilization of prenatal care on two dimensions. The first dimension, adequacy of initiation of prenatal care, measures the timing of initiation using the month prenatal care began reported on the birth certificate. The second dimension, adequacy of received services, is measured by taking the ratio of the actual number of visits reported on the birth certificate to the expected number of visits. The expected number of visits is based on the American College of Obstetrics and Gynecology prenatal care visitations standards for uncomplicated pregnancies (1), and is adjusted for the gestational age at initiation of care and for the gestational age at delivery. The two dimensions are combined into a single summary index, and grouped into four categories: Adequate Plus, Adequate, Intermediate, and Inadequate.

- Adequate Plus: Prenatal care begun by the 4th month of pregnancy and 110% or more of recommended visits received.
- Adequate: Prenatal care begun by the 4th month of pregnancy and 80-109% of recommended visits received.
- Intermediate: Prenatal care begun by the 4th month of pregnancy and 50-79% of recommended visits received.
- Inadequate: Prenatal care begun after the 4th month of pregnancy or less than 50% of recommended visits received.

#### **Primary Data**

Primary data are new data collected or observed directly from first-hand experience. They are typically qualitative (not numerical) in nature. For this CHNA, primary data were collected through focus groups and key informant interviews.

#### **Secondary Data**

Data that has already been collected and published by another party. Typically, secondary data collected for CHNAs is quantitative (numerical) in nature (for example, data collected by a local or state department of health, the Centers for Disease Control and Prevention, or a state department of education).

#### **Teen Birth Rate**

Expressed as a rate per 1,000 births, this refers to the quantity of live births by teenagers who are between the ages of 15 and 19.

## Appendix C: Data Sources

Annie E. Casey Foundation (2018). Kids Count Data Center. Retrieved from https://datacenter.kidscount.org/.

**CARES Engagement Network (2019) CARES CHNA Report.** Retrieved from https:// engagementnetwork.org/assessment/.

Feeding America, Map the Meal Gap, 2016, Retrieved from http://map.feedingamerica.org/

National Income Low Housing Coalition, Out of Reach 2018: Oregon, https://reports.nlihc.org/oor/california

**Regional Health Assessment & Regional Health Improvement Plan 2019. Region includes:** Clatsop, Columbia, and Tillamook Counties.

**Robert Wood Johnson Foundation, County Health Rankings and Roadmaps, 2019,** Retrieved from http://www.countyhealthrankings.org

## Appendix D: Description of Key Informants and Focus Groups

This assessment would not have been possible without input from our community. This section outlines the community leaders that served as key informants for this assessment, as well as a description of the focus groups convened.

- 124 total participants
- 3 focus groups (total of 26 focus group participants)
- 17 key informants
- 81 online survey responses

#### **Description of Focus Groups**

#### 2019 Focus Group

Organization	Location	Populations Served	Language
Community Action Resource Enterprises (CARE)	2310 1st St #2 Tillamook, OR 97141	Homeless/older adults	English
North County Food Bank	278 Rowe St. Wheeler, OR 97147	Food insecure/low income	English
Christ's Hands in Loving Devotion (CHILD) United Methodist Church	36050 10th St. Nehalem, OR 97131	General community	English

#### **Description of Key Informants**

#### 2019 Key Informant

Name	Allen Evans
Title	Project Coordinator
Organization	Helping Hands
Population Served	Homeless & Addictions
Name	Barbra McCann
Title	Executive Director
Organization	North County Recreation District - Nehalem
Population Served	Community at large
Name	Bill Hatton
Title	Project Coordinator
Organization	Tillamook County Veterans Services
Population Served	Veterans
Name	Chris McClure
Title	Family Navigator
Organization	Tillamook Family Counseling Center
Population Served	Tillamook County residents
Name	Dr. Ross Tomlin
Title	President
Organization	Tillamook Bay College
Population Served	Higher Education

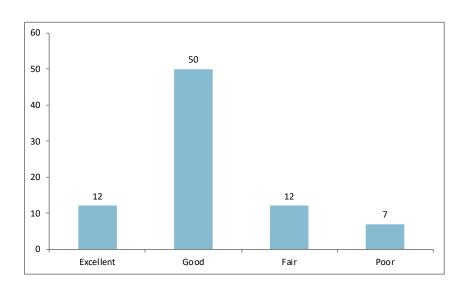
TilleExecutive DirectorOrganizationHelping HandsPopulation ServedHomeless/HouselessNameKaylon SiscoTilleExecutive DirectorOrganizationTillamook County Family YMCAPopulation ServedFamiliesNameKim LyonTitleAdministratorOrganizationNW Regional Education Service DistrictPopulation ServedChildren with special needsNameMelissa Carlson-SwansonTitleExecutive Director or Branch ManagerOrganizationTillamook County Food BankPopulation ServedFood InsecurityNameMichelle JenckTitleProject CoordinatorOrganizationTillamook County Health - Tillamook Co. Wellness ProjectPopulation ServedChronic Disease PreventionNameMisty WhartonTitleSuperintendentOrganizationNestucca Valley School Dist. #56Population ServedSchool age children	Name	Erin Skaar
Population Served       Homeless/Houseless         Name       Kaylon Sisco         Title       Executive Director         Organization       Tillamook County Family YMCA         Population Served       Families         Name       Kim Lyon         Title       Administrator         Organization       NW Regional Education Service District         Population Served       Children with special needs         Name       Melissa Carlson-Swanson         Title       Executive Director or Branch Manager         Organization       Tillamook County Food Bank         Population Served       Food Insecurity         Name       Michelle Jenck         Title       Project Coordinator         Organization       Tillamook County Health - Tillamook Co. Wellness Project         Population Served       Chronic Disease Prevention         Name       Misty Wharton         Title       Superintendent         Organization       Nestucca Valley School Dist. #56	Title	Executive Director
Name       Kaylon Sisco         Title       Executive Director         Organization       Tillamook County Family YMCA         Population Served       Families         Name       Kim Lyon         Title       Administrator         Organization       NW Regional Education Service District         Population Served       Children with special needs         Name       Melissa Carlson-Swanson         Title       Executive Director or Branch Manager         Organization       Tillamook County Food Bank         Population Served       Food Insecurity         Name       Michelle Jenck         Title       Project Coordinator         Organization       Tillamook County Health - Tillamook Co. Wellness Project         Population Served       Chronic Disease Prevention         Name       Misty Wharton         Title       Superintendent         Organization       Nestucca Valley School Dist. #56	Organization	Helping Hands
Title       Executive Director         Organization       Tillamook County Family YMCA         Population Served       Families         Name       Kim Lyon         Title       Administrator         Organization       NW Regional Education Service District         Population Served       Children with special needs         Name       Melissa Carlson-Swanson         Title       Executive Director or Branch Manager         Organization       Tillamook County Food Bank         Population Served       Food Insecurity         Name       Michelle Jenck         Title       Project Coordinator         Organization       Tillamook County Health - Tillamook Co. Wellness Project         Population Served       Chronic Disease Prevention         Name       Misty Wharton         Title       Superintendent         Organization       Nestucca Valley School Dist. #56	Population Served	Homeless/Houseless
Title       Executive Director         Organization       Tillamook County Family YMCA         Population Served       Families         Name       Kim Lyon         Title       Administrator         Organization       NW Regional Education Service District         Population Served       Children with special needs         Name       Melissa Carlson-Swanson         Title       Executive Director or Branch Manager         Organization       Tillamook County Food Bank         Population Served       Food Insecurity         Name       Michelle Jenck         Title       Project Coordinator         Organization       Tillamook County Health - Tillamook Co. Wellness Project         Population Served       Chronic Disease Prevention         Name       Misty Wharton         Title       Superintendent         Organization       Nestucca Valley School Dist. #56		
Organization       Tillamook County Family YMCA         Population Served       Families         Name       Kim Lyon         Title       Administrator         Organization       NW Regional Education Service District         Population Served       Children with special needs         Name       Melissa Carlson-Swanson         Title       Executive Director or Branch Manager         Organization       Tillamook County Food Bank         Population Served       Food Insecurity         Name       Michelle Jenck         Title       Project Coordinator         Organization       Tillamook County Health - Tillamook Co. Wellness Project         Population Served       Chronic Disease Prevention         Name       Misty Wharton         Title       Superintendent         Organization       Nestucca Valley School Dist. #56	Name	
Population Served       Families         Name       Kim Lyon         Title       Administrator         Organization       NW Regional Education Service District         Population Served       Children with special needs         Name       Melissa Carlson-Swanson         Title       Executive Director or Branch Manager         Organization       Tillamook County Food Bank         Population Served       Food Insecurity         Name       Michelle Jenck         Title       Project Coordinator         Organization       Tillamook County Health - Tillamook Co. Wellness Project         Population Served       Chronic Disease Prevention         Name       Misty Wharton         Title       Superintendent         Organization       Nestucca Valley School Dist. #56	Title	Executive Director
NameKim LyonTitleAdministratorOrganizationNW Regional Education Service DistrictPopulation ServedChildren with special needsNameMelissa Carlson-SwansonTitleExecutive Director or Branch ManagerOrganizationTillamook County Food BankPopulation ServedFood InsecurityNameMichelle JenckTitleProject CoordinatorOrganizationTillamook County Health - Tillamook Co. Wellness ProjectPopulation ServedChronic Disease PreventionNameMisty WhartonTitleSuperintendentOrganizationNestucca Valley School Dist. #56	Organization	Tillamook County Family YMCA
TitleAdministratorOrganizationNW Regional Education Service DistrictPopulation ServedChildren with special needsNameMelissa Carlson-SwansonTitleExecutive Director or Branch ManagerOrganizationTillamook County Food BankPopulation ServedFood InsecurityNameMichelle JenckTitleProject CoordinatorOrganizationTillamook County Health - Tillamook Co. Wellness ProjectPopulation ServedChronic Disease PreventionNameMisty WhartonTitleSuperintendentOrganizationNestucca Valley School Dist. #56	Population Served	Families
TitleAdministratorOrganizationNW Regional Education Service DistrictPopulation ServedChildren with special needsNameMelissa Carlson-SwansonTitleExecutive Director or Branch ManagerOrganizationTillamook County Food BankPopulation ServedFood InsecurityNameMichelle JenckTitleProject CoordinatorOrganizationTillamook County Health - Tillamook Co. Wellness ProjectPopulation ServedChronic Disease PreventionNameMisty WhartonTitleSuperintendentOrganizationNestucca Valley School Dist. #56	Name	Kim Lyon
Population ServedChildren with special needsNameMelissa Carlson-SwansonTitleExecutive Director or Branch ManagerOrganizationTillamook County Food BankPopulation ServedFood InsecurityNameMichelle JenckTitleProject CoordinatorOrganizationTillamook County Health - Tillamook Co. Wellness ProjectPopulation ServedChronic Disease PreventionNameMisty WhartonTitleSuperintendentOrganizationNestucca Valley School Dist. #56	Title	
NameMelissa Carlson-SwansonTitleExecutive Director or Branch ManagerOrganizationTillamook County Food BankPopulation ServedFood InsecurityNameMichelle JenckTitleProject CoordinatorOrganizationTillamook County Health - Tillamook Co. Wellness ProjectPopulation ServedChronic Disease PreventionNameMisty WhartonNameMisty WhartonTitleSuperintendentOrganizationNestucca Valley School Dist. #56	Organization	NW Regional Education Service District
TitleExecutive Director or Branch ManagerOrganizationTillamook County Food BankPopulation ServedFood InsecurityNameMichelle JenckTitleProject CoordinatorOrganizationTillamook County Health - Tillamook Co. Wellness ProjectPopulation ServedChronic Disease PreventionNameMisty WhartonTitleSuperintendentOrganizationNestucca Valley School Dist. #56	Population Served	Children with special needs
TitleExecutive Director or Branch ManagerOrganizationTillamook County Food BankPopulation ServedFood InsecurityNameMichelle JenckTitleProject CoordinatorOrganizationTillamook County Health - Tillamook Co. Wellness ProjectPopulation ServedChronic Disease PreventionNameMisty WhartonTitleSuperintendentOrganizationNestucca Valley School Dist. #56		
OrganizationTillamook County Food BankPopulation ServedFood InsecurityNameMichelle JenckTitleProject CoordinatorOrganizationTillamook County Health - Tillamook Co. Wellness ProjectPopulation ServedChronic Disease PreventionNameMisty WhartonNameMisty WhartonTitleSuperintendentOrganizationNestucca Valley School Dist. #56		
Population ServedFood InsecurityNameMichelle JenckTitleProject CoordinatorOrganizationTillamook County Health - Tillamook Co. Wellness ProjectPopulation ServedChronic Disease PreventionNameMisty WhartonTitleSuperintendentOrganizationNestucca Valley School Dist. #56	Name	Melissa Carlson-Swanson
NameMichelle JenckTitleProject CoordinatorOrganizationTillamook County Health - Tillamook Co. Wellness ProjectPopulation ServedChronic Disease PreventionNameMisty WhartonTitleSuperintendentOrganizationNestucca Valley School Dist. #56		
TitleProject CoordinatorOrganizationTillamook County Health - Tillamook Co. Wellness ProjectPopulation ServedChronic Disease PreventionNameMisty WhartonTitleSuperintendentOrganizationNestucca Valley School Dist. #56	Title	Executive Director or Branch Manager
TitleProject CoordinatorOrganizationTillamook County Health - Tillamook Co. Wellness ProjectPopulation ServedChronic Disease PreventionNameMisty WhartonTitleSuperintendentOrganizationNestucca Valley School Dist. #56	Title Organization	Executive Director or Branch Manager Tillamook County Food Bank
OrganizationTillamook County Health - Tillamook Co. Wellness ProjectPopulation ServedChronic Disease PreventionNameMisty WhartonTitleSuperintendentOrganizationNestucca Valley School Dist. #56	Title Organization Population Served	Executive Director or Branch Manager Tillamook County Food Bank Food Insecurity
Population ServedChronic Disease PreventionNameMisty WhartonTitleSuperintendentOrganizationNestucca Valley School Dist. #56	Title Organization Population Served Name	Executive Director or Branch Manager Tillamook County Food Bank Food Insecurity Michelle Jenck
NameMisty WhartonTitleSuperintendentOrganizationNestucca Valley School Dist. #56	Title Organization Population Served Name Title	Executive Director or Branch Manager Tillamook County Food Bank Food Insecurity Michelle Jenck Project Coordinator
Title     Superintendent       Organization     Nestucca Valley School Dist. #56	Title Organization Population Served Name Title	Executive Director or Branch Manager Tillamook County Food Bank Food Insecurity Michelle Jenck Project Coordinator
Organization Nestucca Valley School Dist. #56	Title Organization Population Served Name Title Organization	Executive Director or Branch Manager Tillamook County Food Bank Food Insecurity Michelle Jenck Project Coordinator Tillamook County Health - Tillamook Co. Wellness Project
	Title Organization Population Served Name Title Organization Population Served	Executive Director or Branch ManagerTillamook County Food BankFood InsecurityMichelle JenckProject CoordinatorTillamook County Health - Tillamook Co. Wellness ProjectChronic Disease Prevention
Population Served         School age children	Title         Organization         Population Served         Name         Title         Organization         Population Served         Name	Executive Director or Branch ManagerTillamook County Food BankFood InsecurityMichelle JenckProject CoordinatorTillamook County Health - Tillamook Co. Wellness ProjectChronic Disease PreventionMisty Wharton
	Title         Organization         Population Served         Name         Title         Organization         Population Served         Name         Title         Italian         Organization         Population Served         Name         Title	Executive Director or Branch ManagerTillamook County Food BankFood InsecurityMichelle JenckProject CoordinatorTillamook County Health - Tillamook Co. Wellness ProjectChronic Disease PreventionMisty WhartonSuperintendent

#### 2019 Key Informant

Name	Molly Sappington
Title	School Resource Coordinator
Organization	Tillamook School District #9
Population Served	School age children
Name	Nancy Knopf
Title	Community Health Partnership Manager
Organization	Columbia Pacific Coordinated Care Organization
Population Served	Medicaid patients
Name	Paul Erlebach
Title	Superintendent
Organization	Neah-Kah-Nie School District
Population Served	Homeless & Addictions
News	
Name	Paul Erlebach
Title	Rockaway Beach
Organization	North County Recreation District - Nehalem
Population Served	Community at large
Name	Sarah Beaubien
Title	Director of Sustainability & Corporate Stewardship
Organization	Tillamook County Creamery Assoc.
Population Served	Residents & Tourists

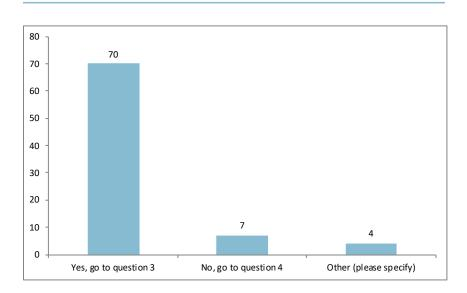
Name	Stacie Zuecher
Title	Branch Manager
Organization	NW Senior & Disability Services
Population Served	Seniors & Disabled

## Appendix E: Survey Results

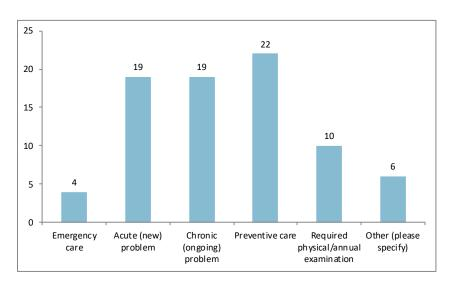


#### Would you say that, in general, your physical health is:

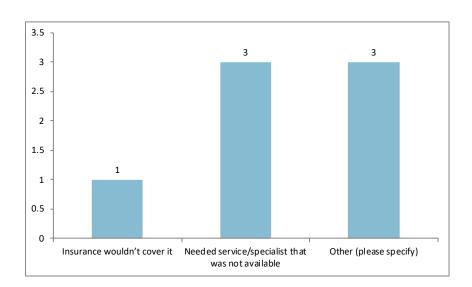
## Have you needed health care in the last 12 months and were you able to receive it?



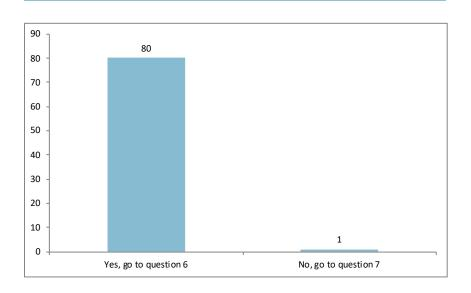




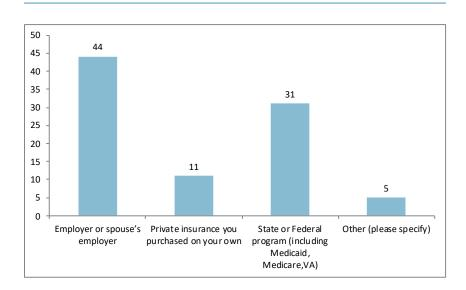
#### If no, why couldn't you receive it? (Mark all that apply)



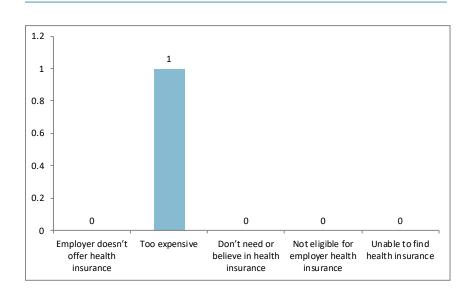
#### Do you have health insurance?



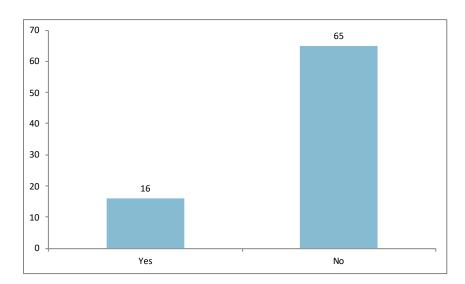
# If yes, where do you get your health insurance coverage?



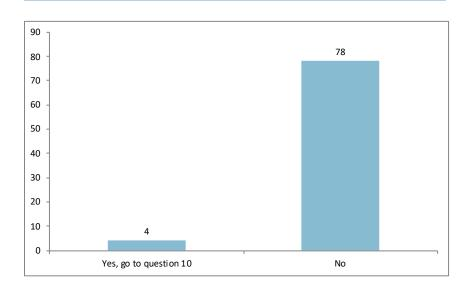
#### If no, why not? (Mark all that apply)



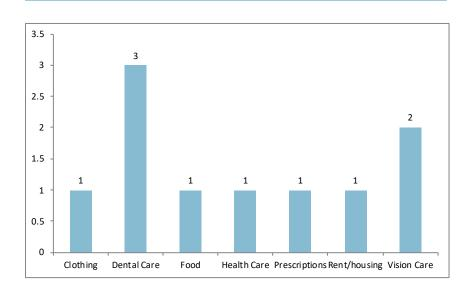
# In the last 12 months, have you needed mental health services (counseling or other help)?

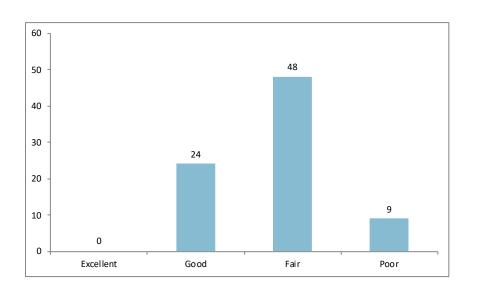


In the last 3 months, did you or your family have to go without basic needs such as food, utilities, or clothing?



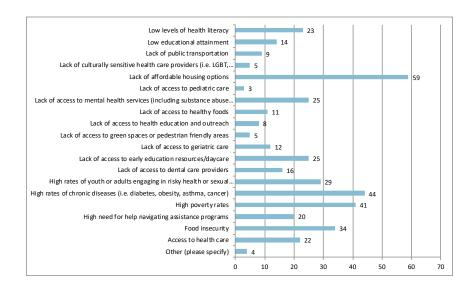
#### If yes, what did you go without? (Select all that apply)



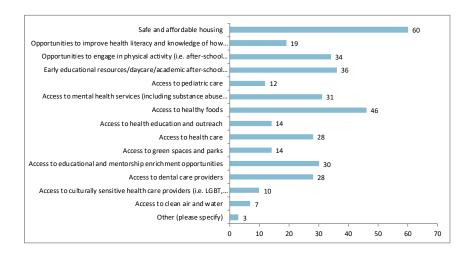


#### How would you rate the health of your community?

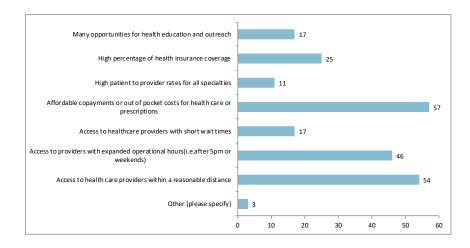
## What do you believe are the top 5 health or social issues in your community?



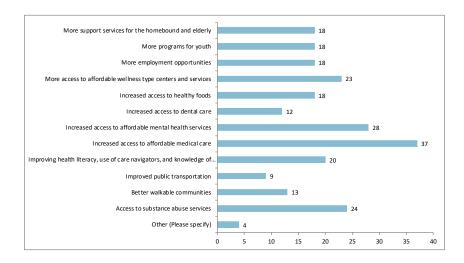
# What do you believe are the top 5 greatest needs of children in your community?



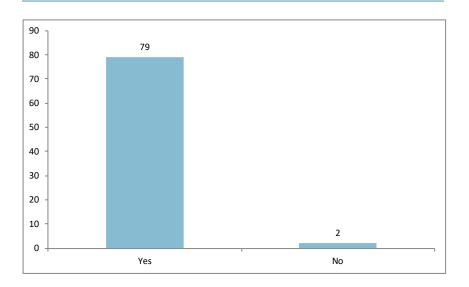
What do you believe are aspects from a hospital perspective that contribute to people's health in a positive way? (Select the top 3)



# What do you believe are ways to improve people's health in your community? (Please select the top 3)



#### Do you live in Tillamook County?



## Appendix F: Asset Inventory and Community Resources

#### Education — Early Childhood Education

Oracasicasticas	Northwest De signal Education Service District
Organization	Northwest Regional Education Service District
Address	Clatsop County   3194 Marine Drive, Astoria, OR 97103
	Columbia County   800 Port Avenue, St. Helens, OR 97051
	Tillamook County   2515 3rd Avenue, Tillamook OR 97141
	Washington County   5825 NE Ray Circle, Hillsboro OR 97124
Phone	(503) 614-1428
Website	http://www.nwresd.org/
Services	Birth to Age 5 (education services for children starting at 3), autism services, free screening and evaluation of child (early childhood exams), posts emergency closure information or flash alerts, children garden, grants for children with severe vision, homeschool registration, GED testing, HS registration, Medicaid Claiming, Outdoor classes
Organization	Tillamook Early Learning Child Care Center, INC
Address	1100 Miller Ave., Tillamook, Oregon
Phone	(503) 842-5730
Website	http://www.tillamookelc.org/
Services	Focus on kindergarten readiness, flexible drop-off and pick-up times, quality, qualified teachers, on-going focus on wellness, healthy life habits and manners
Organization	Head Start Child and Family Development Program
Address	1100 Miller Ave, Tillamook, OR 97141
Phone	(503) 842-5180
Website	http://www.nworheadstart.org/tillamook.html
Services	A free family-focused child development program that addresses literacy, social services, nutrition and health for children from poverty-level families.

#### Education — Post-Secondary Institutions

Organization	Clatsop Community College
Address	1651 Lexington Ave., Astoria, OR 97103
Phone	(503) 325-0910
Website	https://www.clatsopcc.edu/
Services	Workforce training, communication & listening skills for professionals, COASST beached bird training, flagger training, tsunami safe: hospitality begins with safety, food handlers training for Spanish speakers, honors program, summer programs, online programs
Organization	Tillamook Bay Community College
Organization	Tillamook Bay Community College
Address	4301 3rd St, Tillamook, OR 97141
Phone	(503) 842-8222
Website	http://www.tbcc.cc.or.us/

## Emergency Food, Food Rescue Programs

Organization	Community Action Resource Enterprises (CARE, Inc)
Address	2310 1st St. Suite 2, Tillamook, OR 97141
Phone	(503) 842-5261
Website	http://www.careinc.org/
Services	Emergency assistance (emergency food, assistance with prescriptions, rent and energy bills, gas vouchers), assisted living (homeless services), support for first-time parents, assisted living facilities and community development projects
Organization	Oregon Food Bank (OFB)- Tillamook County Services
Organization Address	Oregon Food Bank (OFB)- Tillamook County Services 1760 Wilson River Loop, Tillamook, OR 97141
Address	1760 Wilson River Loop, Tillamook, OR 97141

Organization	Food, Education, Agriculture Solutions Together
Address	Oregon Food Bank PO Box 55370, Portland, OR 97238
Phone	(503) 703-2198
Website	http://www.oregonfoodbank.org/our-work/building-food-security/community-programs/feast
Services	Allow participants to engage in an informed and facilitated discussion about food, education and agriculture in their community and begin to work toward solutions together to help build a healthier, more equitable and more resilient local food system.
Organization	North County Food Bank - Nehalem
Address	22885 Foss Rd, Nehalem, Oregon, 97131
Phone	(503) 368-7724
Website	http://www.foodpantries.org/li/north-county-food-bank-nehalem

## **Employment Services**

Organization	Marie Mills, Inc.
Address	1800 Front Street, Tillamook, OR 97141
Phone	(503) 842-2539
Website	http://mariemillscenter.com/
Services	Training and support to intellectually disabled individuals so they can live and work as normal of a manner as possible, provides employment, day support activities, 24-hour residential care programs, transportation services, family support, and other individualized services

Organization	Oregon Employment First, Tillamook County EF Team
Address	N/A
Phone	(503) 842-7873
Website	http://oreempfirst.azurewebsites.net/local/tillamook-county-ef-team/
Services	Partnerships with vocational programs, referrals, partnerships with local schools to gain access to community jobs, vocational rehabilitation

Organization	Tillamook Family Counseling Center
Address	906 Main Ave., Tillamook, OR 97141
Phone	503) 842-8201 Ext. 273
Website	http://www.tfcc.org/supported_employment.htm
Services	Supported employment program, assistance from employment specialist for individuals receiving mental health services
Organization	WorkSource Oregon
Address	2101 5th Street, Tillamook, OR 97141
Phone	(503) 842-4488
Website	http://worksourcearegop.org/bome/worksourcecenters/252-tillgmook

Website	http://worksourceoregon.org/home/worksourcecenters/252-tillamook
Services	Job seeking resources, training for careers and jobs

#### **Disaster Services**

Organization	Medical Reserve Corps of Nehalem Bay
Address	P.O. Box 40 Manzanita, OR 97130
Phone	(503) 368-7924
Website	https://www.medicalreservecorps.gov/MrcUnits/UnitDetails/1965
Services	Provide backup/surge capacity for local clinics, provide medical support for emergency shelters, earthquake/tsunami relief in North Tillamook County
Organization	Tillamook County Emergency Communications District
Address	PO Box 9112311   3rd Street, Tillamook, OR 97141
Phone	(503) 842-3446
Website	http://www.tillamook911.com/Natural_Disasters.html
Services	Plans on what to do during/after earthquake, tsunami, flood, high wind storm, rip tides, preparation before a natural disaster

Organization	Tillamook County Emergency Management
Address	5995 Long Prairie Road, Tillamook, OR 97141
Phone	(503) 842-3412
Website	http://www.co.tillamook.or.us/gov/EMGMGNT/
Services	Emergency operations plans for evacuation, earthquake/tsunami, terrorism, disaster education/training
Services	Emergency operations plans for evacuation, earthquake/tsunami, terrorism, disaster education/trainin

Organization	Tillamook County United Way
Address	Tillamook County United Way, P.O. Box 476, Tillamook, Oregon 97141-0476
Phone	(503) 812-8270
Website	http://www.tillamookcountyunitedway.org/index.html#.htm
Services	Assists local victims of house fires and disasters. This emergency help may include meals, groceries, shelter, clothing, emergency home repairs and basic household items.

## Faith-based Organizations

Organization	Beaver Community Church
Address	24675 U.S. 101 S, Beaver, OR 97108
Phone	(503) 398-5508
Website	http://www.beavercommunitychurch.com/
Services	Sunday School for all ages (song and prayer), bible teachings, potluck fellowship
Organization	Calvary Bible Church
Organization Address	Calvary Bible Church 560 Laneda Ave, Manzanita, OR 97130
Address	560 Laneda Ave, Manzanita, OR 97130

Organization	Covenant Community Church
Address	36563 Pacific Coast Scenic Byway, Nehalem, OR 97131
Phone	(503) 368-5540
Website	https://sites.google.com/site/covenantmanzanita/
Services	Food stretchers class, worship practice, bible study, Sunday school, elder's meeting, mission offering

Organization	Nehalem Bay United Methodist Church
Address	11395 Evergreen Way PO Box 156, Nehalem, OR 97131-0156
Phone	(503) 368-5612
Website	http://www.umoi.org/churchdetail/350539
Services	Sunday mass, prayer, study groups

Organization	Pacific Coast Bible Church
Address	35220 Brooten Rd, Cloverdale, OR 97112
Phone	(503) 965-7222
Website	http://www.pacificcoastbiblechurch.com/
Services	Sunday school for all ages, JR High and High School Youth Group, Adult Bible Studies, Ladies Bible Studies, leadership

Organization	Rockaway Community Church
Address	400 S 3rd Ave, Rockaway Beach, OR 97136
Phone	(503) 355-2581
Website	http://www.rockawaychurch.com/
Services	Sunday morning Christian education classes, worship, bible readings, community breakfasts, picnics, festivals, potlucks, thanksgiving dinners

Organization	Sacred Heart Parish
Address	3910 SE 11th Ave. Portland, OR 97202
Phone	(541) 779-4661
Website	http://sacredheartmedford.org/
Services	Living our faith (make sandwiches for homeless youth once a month, coffee and donuts social, bible studies, rosary guild, Sacred Heart School (Pre-K through 8th grade)

Organization	St. John's United Church of Christ
Address	602 Laurel Ave, Tillamook, OR 97141
Phone	(503) 842-2242
Website	http://stjohnsucc.embarqspace.com/
Services	Raise funds for Tillamook County Women's Resource Center, collection of donation items, Sunday worship, arts and crafts for the youth
Organization	St. Peter Lutheran Church
Address	401 Madrona Avenue, Tillamook, OR 97141
Phone	(503) 842-4753
Website	http://stpeterlc-elca-tillamook.blogspot.com/p/home.html
Services	"4k for cancer" cyclists for college students, Sunday worship, community events: dinner and breakfast
Organization	Tillamook Christian Center
Address	701 Marolf Loop Rd, Tillamook, OR 97141
Phone	(503) 842-6555
Website	http://www.tillamookcc.com/index.php/component/content/?view=featured
Services	"The HOP" offer Low Rental rates for your Party or Event, bible readings, Sunday worship, part of the family of Tillamook Christian Ministerial Association
Organization	Tillamook Seventh-day Adventist Church
Address	2610 1st St, Tillamook, OR 97141
Phone	(503) 842-7182
Website	http://www.tillamookadventist.net/
Services	Tillamook Adventist School, Sabbath school, worship services, fellowship meals, adventurers (program for children ages 4-9), community service (distribute clothes to those in need, accept donations), bible study, community speakers
Organization	Tillamook United Methodist Church
Address	3808 12th St, Tillamook, OR 97141
Phone	(503) 842-2224
Website	http://tillamookumc.org/
Services	Faith quilters and crafters, charity drives, homeless feeding, social potlucks, bible studies, Parkinson's Support Group, Sunday worship, women socials

#### **Health Care**

Organization	Bizeau Dentistry
Address	2103 10th St, Tillamook, OR 97141
Phone	(503) 842-5320
Website	http://www.drbizeau.com/
Services	Dental hygiene, pediatric dentistry, sedation, X-ray, teeth extractions, gum health analysis, examination of soft tissue and teeth
Organization	Sandcreek Dental
Address	1115 Main Ave, Tillamook, OR 97141
Phone	(503) 842-7788
Website	http://tillamooksmiles.com/
Services	Traditional implants, mini dental implants, implant-retained dentures, porcelain veneers, bonding or sculpting, white fillings, teeth whitening, orthodontics, Invisalign, oral sedation, nitrous oxide, IV sedation, X-rays
Organization	Tillamook Bay Dental
Address	2110 9th St, Tillamook, OR 97141
Phone	(503) 842-7700
Website	http://tillamookbaydental.com/
Services	General dentistry, routine endodontic treatment, and extractions, crowns, bridges, partials, and dentures, use a local lab general dentistry, X-rays, dental hygiene
Organization	Rinehart Clinic & Pharmacy
Address	230 Rowe St, Wheeler, OR 97147
Phone	(503) 368-5182 ; (800) 368-5182
Website	http://www.rinehartclinic.org/
Services	Primary care, family care, integrated behavioral health, naturopathic medicine, acupuncture, well-child exams, women's health, immunizations, on-site lab services, home health visits, addiction counseling, SMART recovery, mental health counseling (children, adolescents, individual, family, couples), medication assisted treatment, outreach and enrollment, ScreenWise Program for breast cancer, cervical cancer, and genetics services, retail pharmacy, sliding scale discount, 24-hour on-call availability, health insurance assistance, equipo bilingue.

Organization	Coastal Health Center
Address	216 Cedar Ave, Tillamook, OR 97141
Phone	(503) 842-3661
Website	https://www.adventisthealth.org/Pages/OHAM/OrgUnitDetails.aspx?OrganizationalUnitId=8717
Services	Adolescent healthcare, case management, dental care referrals, discount pharmacy services, geriatric healthcare, immunizations, laboratory services, men's healthcare, mental health referrals, patient education, pediatric healthcare, physicals

#### **Health Education**

Organization	Tillamook County Women's Resource Center
Address	1902 2nd St, Tillamook, OR 97141
Phone	(503) 842-9486
Website	http://www.tcwrc.net/
Services	End stalking, and domestic and sexual violence by offering education, prevention, and outreach programs. 24-hour crisis intervention, safety planning, emergency shelter, food, clothing and transportation, peer counseling, advocacy support groups, information and referral, civil legal assistance.

Organization	Tillamook County Futures Council
Address	PO Box 6, Nehalem, OR 97131
Phone	(503) 701-1235
Website	http://www.tillamookfutures.org/
Services	Community members engage in setting benchmarks for Tillamook County. The annual county fair is set up to survey the residents of the area. Visioning process resulted in six areas of the Strategic Vision: Growth and Development, Natural Environment Economy, Society & Culture, Youth & Education Health, and Human Services
Organization	Tillamook County United Way
Address	Tillamook County United Way, P.O. Box 476 Tillamook, Oregon 97141-0476
Phone	(503) 812-8270
Website	http://www.tillamookcountyunitedway.org/index.html
Services	Caring for kids, promotion of health and wellness, promote self-sufficiency

Organization	Tillamook County WIC
Address	801 Pacific Avenue, Tillamook, OR 97141
Phone	503-842-3943
Website	http://www.co.tillamook.or.us/gov/health/PublicHealth/WIC.htm
Services	Nutrition education and supplemental program, access to nutritious foods, diet counseling
Organization	Healthy Start of Tillamook
Address	2310 1st St. Ste 2, Tillamook, OR 97141
Phone	(503) 842-2773
Website	http://www.careinc.org/services.htm

## Services Support for first-time parents to develop healthy, strong families

## Health and Safety—Fire

Organization	Bay City Fire Department
Address	9390 4th St, Bay City, OR 97107
Phone	(503) 377-0233
Website	http://fire.bay-city.or.us/
Services	Bay City Fire Department provides fire protection and emergency medical services to the approximate 1,300 citizens of Bay City, Oregon. Bay City Fire Department is an all-volunteer fire department staffed with approximately 20 volunteer members. All volunteers complete in house and/or academy training on various firefighting and emergency response subjects. Many volunteers are also trained for various levels of emergency medical response. Training is also conducted in various technical response areas including rope rescue and hazardous material response.
Organization	Garibaldi Fire Department
Address	P.O. Box 675, Tillamook, OR 97141
Phone	(503) 322-3635
Website	http://www.ci.garibaldi.or.us/ps.html
Services	Provides fire protection and emergency medical services to the City of Garibaldi

Organization	Nehalem Bay Fire & Rescue District
Address	36375 Hwy 101 North, Nehalem, OR 97131
Phone	(503) 368-7590
Website	http://www.nehalembayfirerescue.org/
Services	Fire prevention, Insurance Services, Medical equipment (wheelchairs, walkers, crutches, a shower chair, and even a hospital bed), and fire hazard tips. Station 11 (37115 Hwy 53 Nehalem, OR 97131) and Station 13 (36375 Hwy 101 N. Nehalem, OR 97131)

Organization	Nestucca Rural Fire Protection District
Address	30710 US-101, Cloverdale, OR 97112
Phone	(503) 392-3313
Website	http://www.nrfpd.com/
Services	Burn permits, outdoor burning guidelines, fire prevention, fire prevention training. Station 82 (35105 Brooten Road, Pacific City, OR 97135), Station 83 (20055 Blaine Road, Beaver, OR 97112), Station 84 (48000 HWY 101 South, Neskowin, OR 97149), Station 85 (20965 Sandlake Rd Cloverdale, OR 97112), Station 86 (32750 Upper Nestucca River RD Blaine, OR 97112), Station 87 (30710 U.S. 101, Cloverdale, Oregon, 97112)

Organization	Netarts Oceanside Fire District
Address	1235 5th St Loop W, Tillamook, OR 97141
Phone	(503) 842-5900
Website	http://www.netartsoceansidefire.org/ (currently being developed)
Services	Tillamook County Rotary Food Drive, Community Toy Drive, Fundraisers, and Fire prevention

Organization	Rockaway Beach Fire Department
Address	P.O. Box 5, 276 Hwy 101 S. Rockaway Beach, OR 97136
Phone	(503) 355-2291
Website	http://rockawaybeachor.us/
Services	Fire suppression, fire prevention, emergency medical services, rescues, and mutual aid to surrounding communities. Our personnel participate in hundreds of hours of specialized training.

Organization	Tillamook Fire District
Address	2310 4th. Street, Tillamook, OR 97141
Phone	(503) 842-7587
Website	https://blog.tillamookfire.com/
Services	Combination fire district with tremendous pride in their ability to provide progressive service to the communities within their area. Their mission is to save lives and property while minimizing impact to the environment. They provide a high-level of service while utilizing a small career staff and approximately fifty volunteers.

## Health and Safety—Public Health and Safety

Organization	Manzanita Police Department
Address	165 S. Fifth Street, Manzanita, OR 9730
Phone	(503) 368-7229
Website	http://www.ci.manzanita.or.us/3Services/PublicSafety/publicsafety.html
Services	The Mission of the Rockaway Beach Police Department is to enforce laws and ordinances, maintain order, preserve civil rights of individuals and serve, in cooperation with the community, to minimize crime and the fear of crime while enhancing the quality of life for all persons.
Organization	Tillamook County Health Department
Address	801 Pacific Ave, Tillamook, OR 97141
Phone	(503) 842-3900
Website	http://www.co.tillamook.or.us/gov/health/
Services	Preventive care, Acute care, Chronic care, Behavioral Healthcare, Minor emergencies, Health promotion and maintenance classes, Well-child care, Sports physicals, Pediatrics, Dermatology (skin care), Gerontology (senior health), 24-hour telephone access to Medical Provider, birth certificates, death certificates, flu vaccinations, health coverage
Organization	Tillamook County Sheriff's Office
Address	5995 Long Prairie Rd, Tillamook,
Phone	(503) 842-2561
Website	http://www.co.tillamook.or.us/gov/jail/default.htm
Services	Provides a number of law-enforcement services to the citizens of Tillamook County. Divisions include: jail, patrol/criminal, community corrections (parole and probation), predator sex offender notification, civil, emergency management, concealed handgun licenses, and mediation services.

Organization	Tillamook Police Department
Address	207 Madrona, Tillamook, OR
Phone	(503) 842-2522
Website	http://tillamookor.gov/police-department/
Services	Tillamook Police Department is responsible for enforcing all city laws and ordinances within the Tillamook city limits. In addition, police department personnel work with the Tillamook County Sheriff's Department, the 9-1-1 Center and other first-responders in beneficial mutual aid relationships.
Organization	The Arc Tillamook County
Address	PO Box 232 Tillamook, OR 97141
Phone	(503) 842-2398
Website	http://www.thearctillamook.org/
Services	Ensures the safety of individuals with intellectual and developmental disabilities who may be incapable of working by providing small cash grants.
Organization	Oregon State Police Department—Tillamook Worksite
Address	5995 Long Prairie Road, Tillamook, OR 97141
Phone	(503) 842-2899
Website	http://www.oregon.gov/osp/pages/index.aspx
Services	The mission of the Department of Oregon State Police is to enhance livability and safety by protecting the people, property, and natural resources of the state.
Organization	US Coast Guard Station Tillamook Bay
Address	P.O. Box 167 One Coast Guard Way, Garibaldi, OR 97118-0167
Phone	(503) 322-3531
Website	http://www.uscg.mil/d13/sectcolrvr/statillamookbay/tillamookbay.asp
Services	Station's crew protects life and property in over 2,000 square miles of the Pacific Ocean, 5 rescue boats, perform flood relief operation, fast response rescue craft capable of conducting operations in high seas, surf, and heavy weather environments.

## Housing and Shelter Programs

Organization	Nehalem Bay House
Address	3585 Tohl Avenue Nehalem, OR 97131
Phone	(503) 368-6445
Website	http://nehalembayhouse.org/
Services	Assisted living community owned and operated by Community Action Resource Enterprises, Inc. (CARE), private apartments, medication administration, personal care, emergency and homeless services
Organization	Nehalem Valley Care Center
Address	280 Rowe St, Wheeler, OR 97147
Phone	(503) 368-5171
Website	http://nehalemcarecenter.com/
Services	Nursing home for the elderly, well-balanced meals, caring qualified staff, treatment tailored to needs, housekeeping, laundry, transportation services, barbecues, holiday parties, movie nights, gardening opportunities
Organization	Northwest Oregon Regional Housing Center
Address	364 9th St, Suite A, Astoria, Oregon 97103
Phone	(503) 325-8098
Website	http://www.cat-team.org/nworhc/
Services	Provides affordable housing opportunities for families of modest means living in Clatsop, Columbia and Tillamook Counties, Oregon. The regional housing center works to identify and stimulate innovative programs and services designed to make affordable housing opportunities more available for first-time homebuyers, current homeowners, renters, and the homeless.

#### Income—Public Assistance Programs

Organization	Community Action Team Inc. (C.A.T.)
Address	125 North 17th Street, St. Helens, OR 97051
Phone	(503) 397-3511
Website	http://www.cat-team.org/
Services	Locally controlled, private, not-for-profit corporation, serving Columbia, Clatsop, and Tillamook Counties. Community Action Team' main focus is to mobilize resources and address the needs of the economically disadvantaged. C.A.T. currently serves over 16,000 persons annually.

Organization	NorthWest Senior & Disability Services
Address	917 S Bridge St, Keizer, OR 97303
Phone	(866) 206-4799
Website	http://www.nwsds.org/
Services	Offers financial assistance to the elderly. Additional services include medical assistance, in-home and community-based services, senior meals, peer counseling, family caregiver support, Medicare counseling, Adult Foster Home licensing, and Adult Protective Services
Oreneticality	
Organization	Oregon Department of Human Services, Self Sufficiency Office
Address	4670 3rd Street, Tillamook, OR 97141
Phone	(503) 842-4453
Website	http://www.oregon.gov/DHS/ASSISTANCE/Pages/index.aspx
Services	Food and cash assistance, child care assistance, refugee services

#### **Mental Health Facilities and Services**

Organization	Community Mental Health Program, Tillamook Family Counseling
Address	906 Main Avenue Tillamook, OR 97141
Phone	(503) 842-8201
Website	http://www.tfcc.org/menhs.htm
Services	Counseling for individuals, couples, and families, group counseling, mental assessment & evaluation, 24 Hour Crisis Services, Outpatient Intervention, Recovery groups, assistance with daily life and life skills, crisis stabilization services
Organization	Rinehart Clinic & Pharmacy
Address	230 Rowe Street Wheeler, Oregon 97147
Phone	(800) 368-5182
Website	http://www.rinehartclinic.org/
Services	Mental health counseling (children, adolescents, individual, family, couples)

## Recreation, Sports, Leisure, Athletics

Organization	Pacific City-Nestucca Chamber of Commerce
Address	PO Box 1078 Pacific City, Oregon, 97135
Phone	(503) 392-4340
Website	http://www.pcnvchamber.org/
Services	Shop (building supply and hardware, gallerias and shops, grocery stores), play (surfing, gliding, ATV, casino, fishing, horseback riding), dine (food and drink), accounting & legal (law offices), events (festivals)
Organization	The Strong Women & People Programs at OSU Extension Office
Address	2204 4th Street, Tillamook, OR 97141
Phone	(503) 842-3433
Website	http://extension.oregonstate.edu/tillamook/classes
Services	Strength training programs for middle-aged and older adults
Organization	Tillamook Area Chamber of Commerce
Address	3705 Highway 101, Tillamook, OR 97141
Phone	(503) 842-7525
Website	http://tillamookchamber.org/
Services	Downtown shopping, cheese tasting, sightseeing, hiking, kayaking, surfing, fishing, camping, nightlife, bird watching, ATV riding, hotels and motels, RV camping
Organization	Tillamook County Family YMCA
Address	610 Stillwell Avenue, Tillamook, OR 97141
Phone	(503) 842-9622
Website	http://www.tillamookymca.org/programs/
Services	Fitness, aquatics game room, walking/running track.
Organization	Tillamook High School Sports & Activities
Address	2605 12th St, Tillamook, OR 97141
Phone	(503) 842-2566 x2325
Website	https://www.familyid.com/programs/2015-fall-sports-and-activities-registration
Services	Sports and Activities

#### Substance Abuse Services

SOS Tillamook
906 Main Avenue, Tillamook, Oregon 97141
(503) 842-8201
www.sostillamook.org
Substance Use Prevention Resources, Addictions Recovery, Problem Gambling and Suicide Prevention Resources. Tillamook County Crisis Line Information.
Tillamook Family Counseling Center
906 Main Avenue Tillamook, Oregon 97141
(503) 842-8201
http://www.tfcc.org
Substance Use Assessment and Treatment, DUI Assessment and Treatment, Peer Recovery Mentors, Relapse Prevention, Problem Gambling Treatment, Prevention and Community Education.
Tillamook Serenity Club
5012 Third Street, Tillamook, Oregon 97141
(503) 842-1115
http://www.tillamookserenityclub.com/

#### Youth Development

Monthly Bunco Game day.

Services

Organization	4-H Youth Development Program
Address	2204 4th St Tillamook, OR 97141
Phone	(503) 842-3433
Website	http://extension.oregonstate.edu/tillamook/4h, http://oregon.4h.oregonstate.edu/
Services	Community club, a project in areas such as animal science, communications, engineering, expressive arts, horticulture, home economics, natural resources, science, engineering & technology, shooting sports.

Alcoholics Anonymous meetings, Narcotics Anonymous Meetings, Gambler's Anonymous Meetings,

#### Youth Development

Organization	4-H Youth Development Program
Address	2204 4th St Tillamook, OR 97141
Phone	(503) 842-3433
Website	http://extension.oregonstate.edu/tillamook/4h, http://oregon.4h.oregonstate.edu/
Services	Community club, a project in areas such as animal science, communications, engineering, expressive arts, horticulture, home economics, natural resources, science, engineering & technology, shooting sports.
Organization	SOS Tillamook/Positive Youth Development Coalition
Address	906 Main Avenue Tillamook, Oregon 97141
Phone	(503) 842-8201
Website	http://www.sostillamook.org
Services	Prevention/treatment programs for youth, education for community/and parents regarding underage drinking, tobacco, and drug use

